

Permanent Subgroup on LEADER and Community-Led Local Development

LAG Survey 2017 - highlights

Susan Grieve, Peter Toth, ENRD Contact Point

5th Meeting, 8 March 2018







The LAG Survey 2017

- LEADER implementation 'on the ground' LAGs' viewpoint
- Possible improvements for current and future periods
- Wide reaching, robust, LAG oriented information & analysis
- Informs DG AGRI, ENRD and stakeholders
- 710 LAGs responded from 27 Member States
- Focused on:
 - Basic Data
 - LEADER Principles
 - LEADER Operation
 - LEADER Improvements







Basic data







Basic Data – Make up of Responses

- Responses from 27 Member States
- 19 National and 70 Regional RDPs
- 72% responses came from LAG managers
- 22% were 'new' LAGs, 44% LEADER I LEADER+
- 59% selected by end 2015, 10% in 2017
- 67% had launched calls by end of 2016
- 32% used two or more funds (60 EMFF, 109 ESF, 177 ERDF)

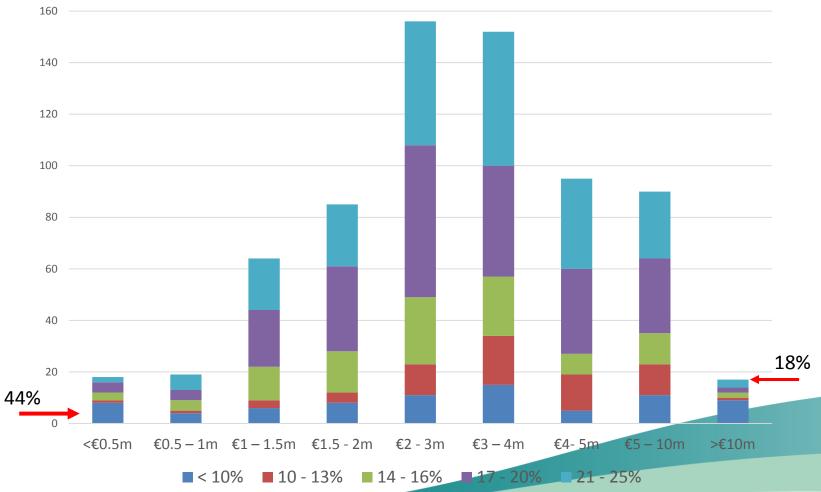






Basic Data – Funding

Percentage of LAG budget spent on Animation and Administration by LAG Budget



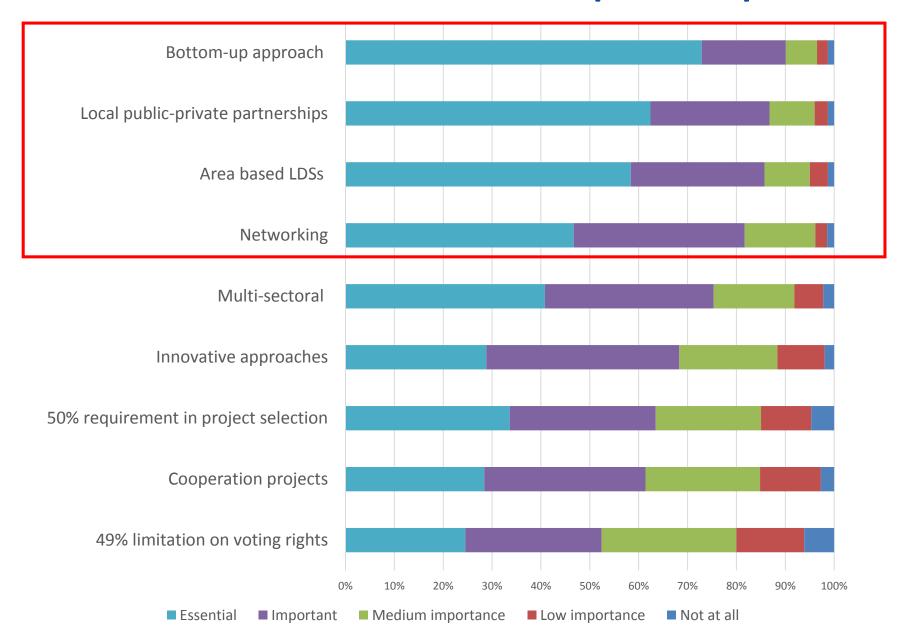


LEADER Principles



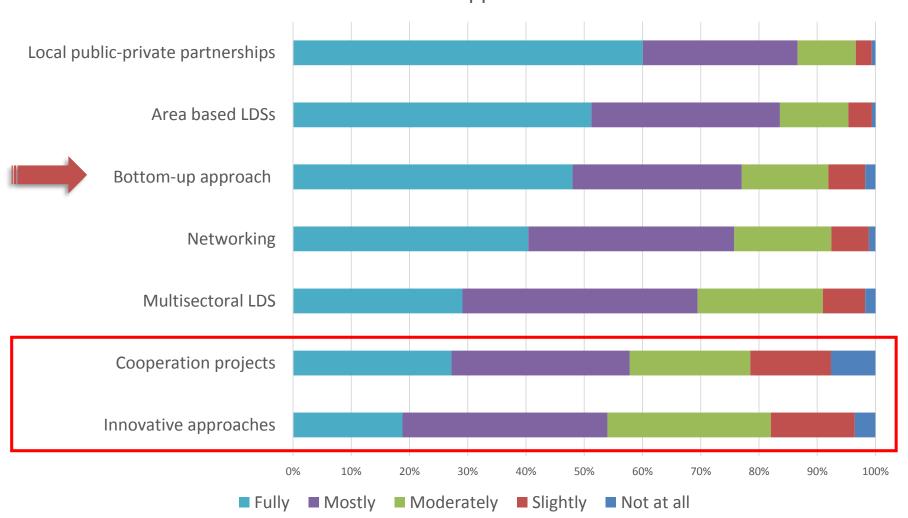


LEADER Principles – Importance



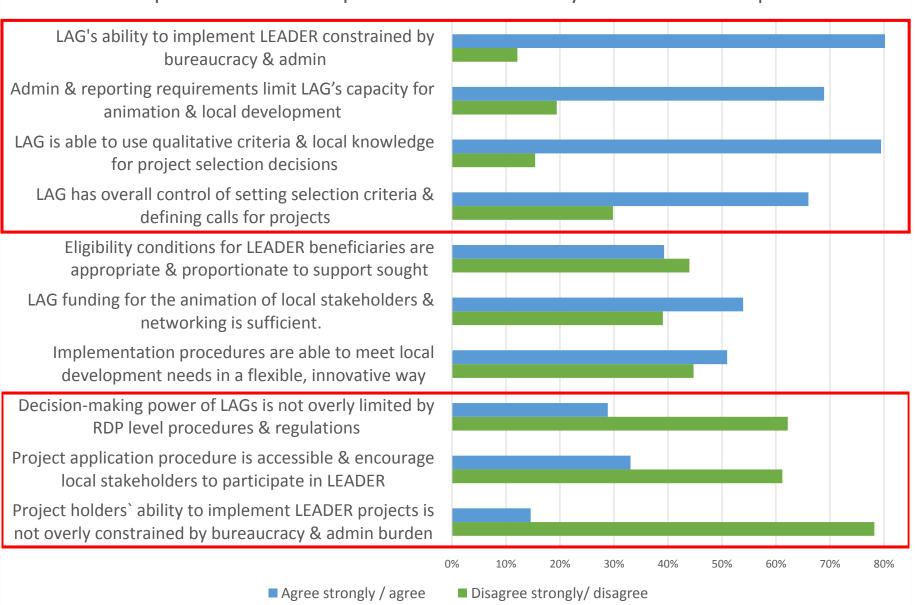
LEADER Principles – Practice

Extent to which LAGs are able to Implement the Elements of the LEADER Approach

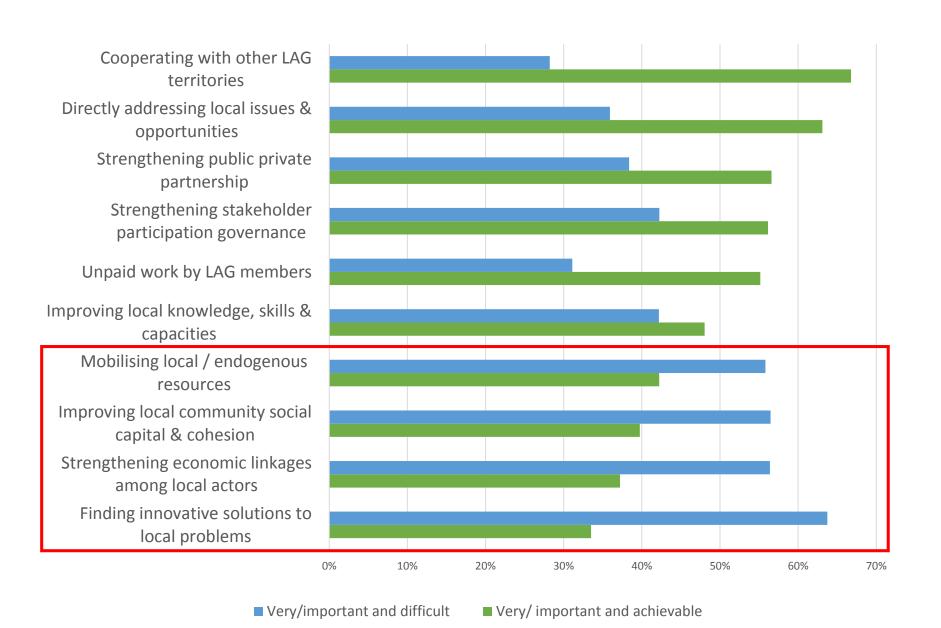


LEADER Principles – Practice

Aspects of LEADER Implementation as seen by Local Action Groups



LEADER Principles – Importance and Achievability



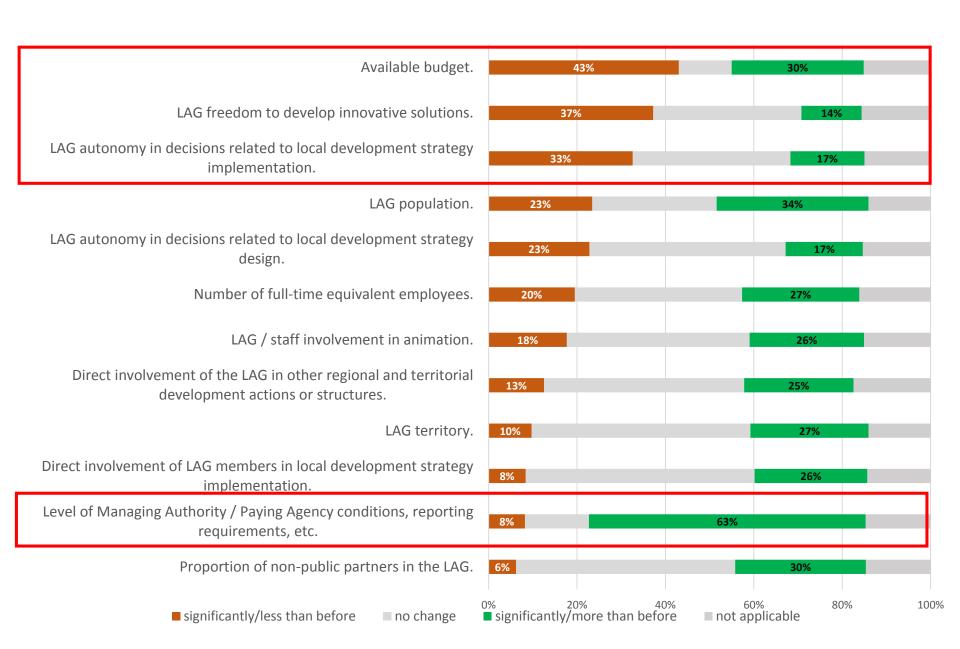


LEADER Operation



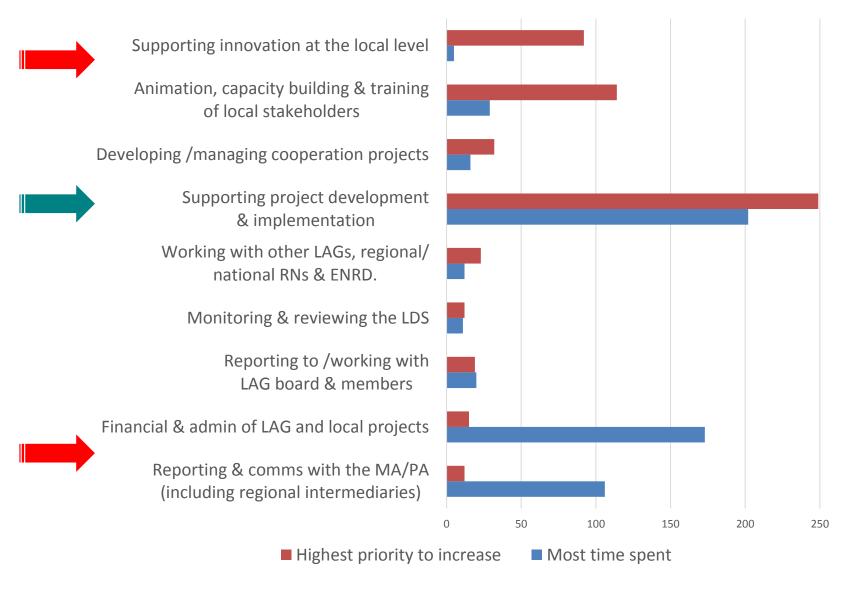


LEADER Operation – Changes Since 2007-2013



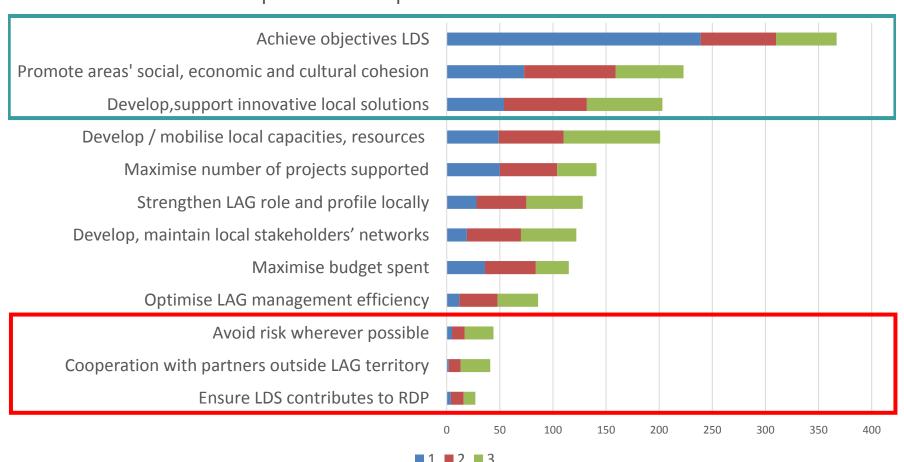
LEADER Operation ('day-to-day' and 'ideal')

Comparison of Day-to-Day Activities and Priorities for Increase



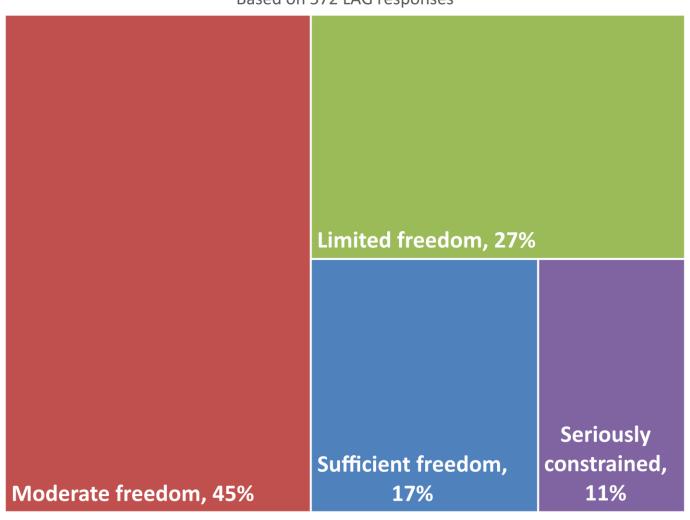
Importance of Operational Priorities to LAGs

Importance of Operational Priorities to LAGs



LAG freedom to pursue operational objectives within the current national/regional delivery framework

Based on 572 LAG responses



Communication by and with the LAG

The main way the LAG communicates with the wider public in the LAG territory

(% of LAG responses)

LAG website: 89%

LAG office: 71%

LAG staff working in local community / meetings, forums / social media: 60-65%

Partners and their activities: 53%

LAG participation in local events and fairs: 51%

Newsletter, other printed media: 45%

The main ways in which the LAG receives information from the Managing Authority

(% of LAG responses)

E-mail: 90%

Regular meetings and forums: 68%

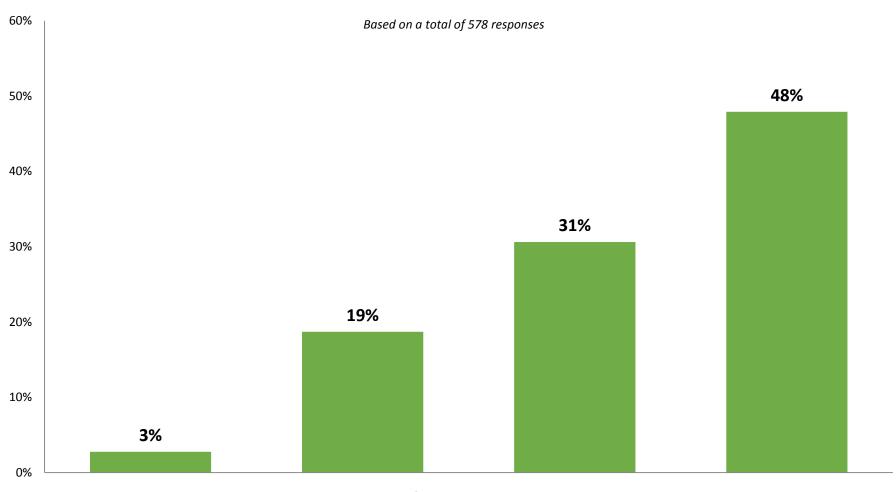
MA website: 34%

Through NRN: 31%

Printed publication and guidance: 22%

Social media: 5%

LAG tasks in relation to local projects



payment of claims.

Project selection and Project selection, formal Project selection and approval and payment of claims.

formal approval.

Project selection only.









LEADER improvements What can we do now?

- 1. Simpler application forms / process (53%);
- 2. Simpler and more proportionate system of controls (for smaller projects) (53%);
- 3. Improving MA/IB turnaround time on approving selected projects (39%);
- 4. Simplification, harmonisation and flexibility to support LAGs in the practical use of multi-funding (35%); and
- 5. Better common knowledge and networking between LAGs, MA/PA & NRNs (34%).







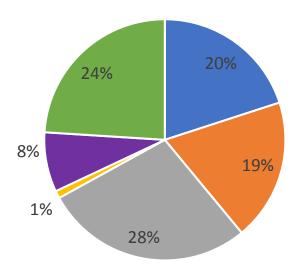
LEADER Improvements Gaps and Support Needed, MS Level

- Ensuring better and mutual understanding of audit expectations (RDP Authorities & NRNs)
- Communicating and explaining relevant changes e.g. in regulations (RDP Authorities)
- Coordination and cooperation between LEADER actors at EU and national level (RDP Authorities & NRNs)
- Supporting costs of LAG participation in the work of the ENRD, e.g. events. (NRNs)
- Overall more gaps and support needed from RDP Authorities for very low budget LAGs, least by >€10m LAGs
- LEADER I LAGs and New 2014-2020 LAGs identifying the most gaps/ needs for support from RDP Authorities and NRNs
- Support from NRNs with Capacity Building and Self Assessment very important for New 2014-2020 LAGs



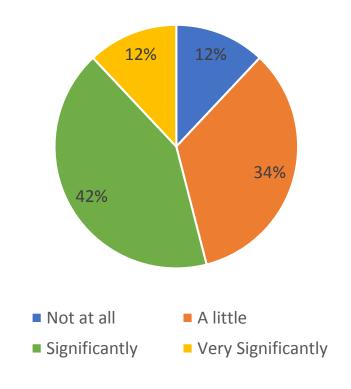
LEADER Improvements Independence, Responsibility and Achievement

Levels of Independence and Responsibility

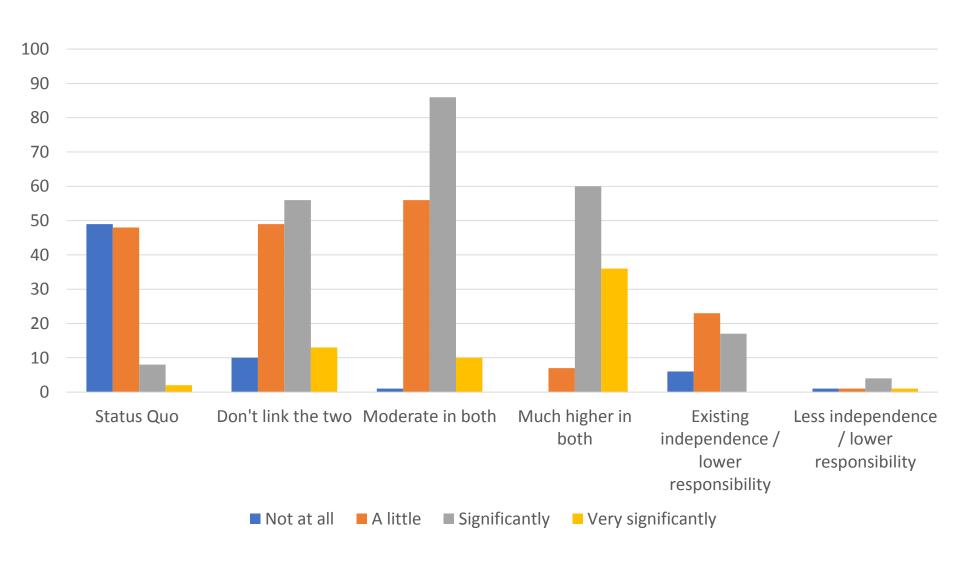


- Status Quo
- Much higher in both
- Moderate in both
- Less independence / lower responsibility
- Existing independence / lower responsibility
- Don't link the two

Would Greater Independence Improve Achievement?

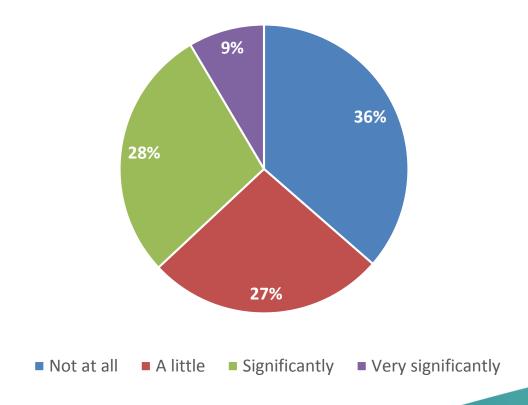


Perceived Effect of LAG Independence and Responsibility Changes on Improving LAG Achievement



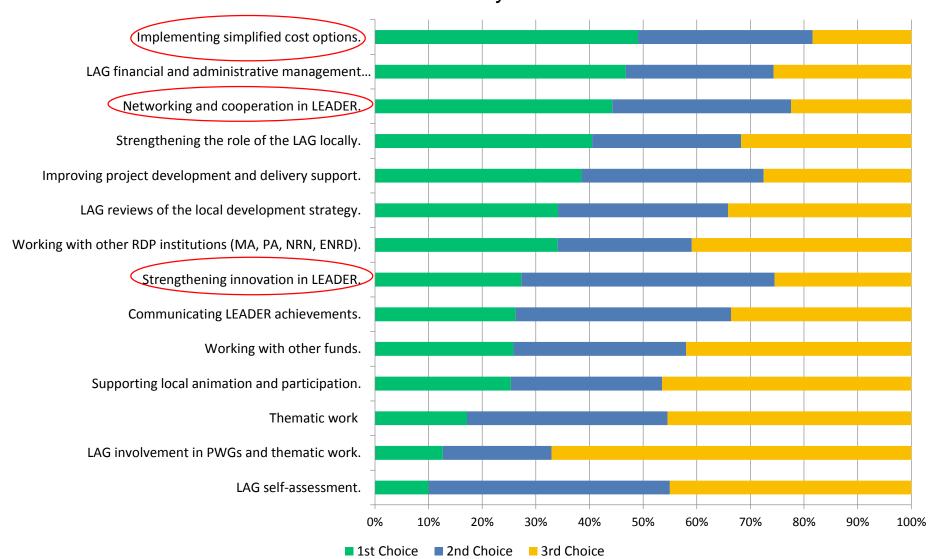


Would a Centralised Support Service (e.g. shared and managed by multiple LAGs) Improve LAGs' Level of Achievement?



LEADER Improvements - ENRD Involvement

Priorities for support from ENRD to meet LAGs' implementation needs by %





What would help you get more involved with ENRD?

❖ Top 3

- √ 55% more available time
- √ 41% a higher LAG budget
- √ 36% more flexible administration rules for travel, participation in conferences etc.

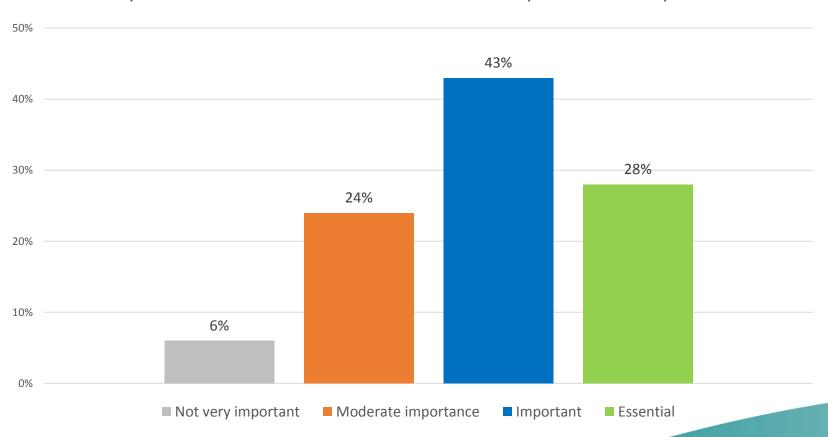
Bottom 3

- √ 29% less costly methods of communication
- √ 14% NRN support
- √ 14% more language versions



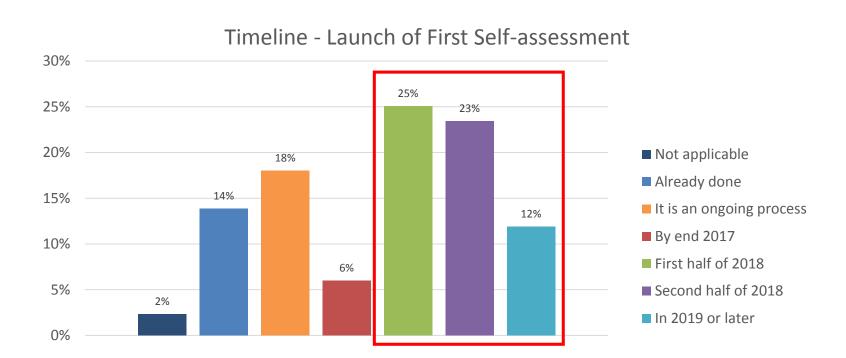


Importance of Self Assessment of LDS to Improve LAGs' Operation











Thank you for your attention!

www.enrd.ec.europa.eu

ENRD Contact Point

Rue de la Loi / Wetstraat, 38 (bte 4) 1040 Bruxelles/Brussel BELGIQUE/BELGIË Tel. +32 2 801 38 00 info@enrd.eu

