



LEADER/CLLD State of play

Leader/CLLD subgroup meeting Brussels, 16 February 2016



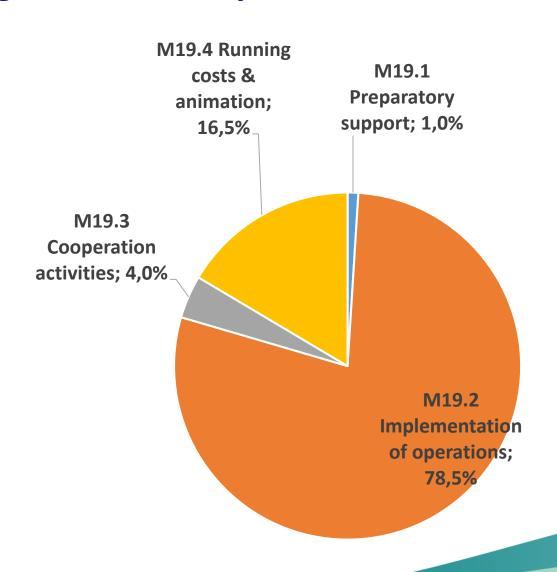


A quick look at Measure 19 (LEADER/CLLD) in RDPs...

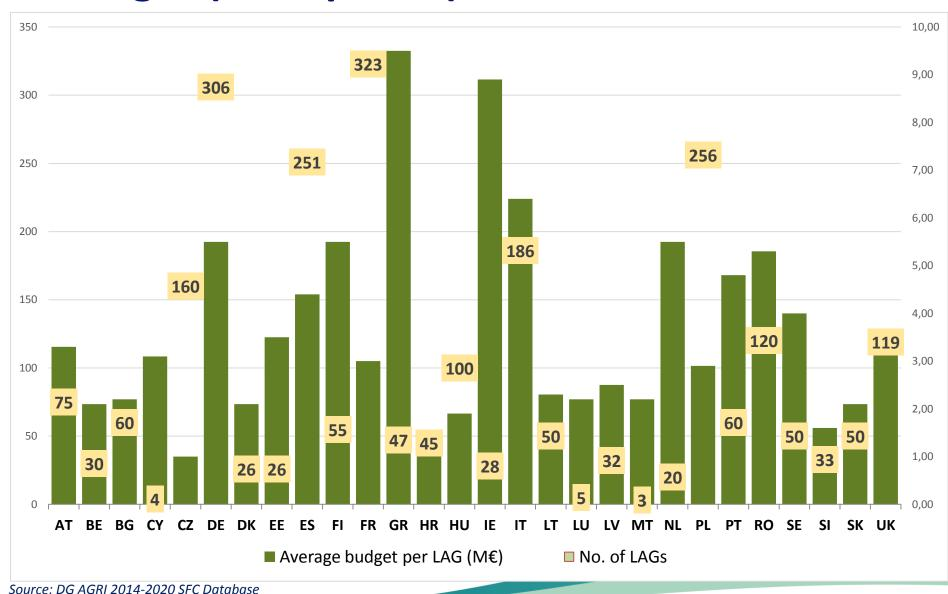
- Implemented in 109 RDPs
- All RDPs include LEADER in Focus Area 6B (except UK England – 6A)

- Expected total number of LAGs: 2513
- Total public funding allocated: € 9.7 billion
- Planned number of jobs created: 44.400

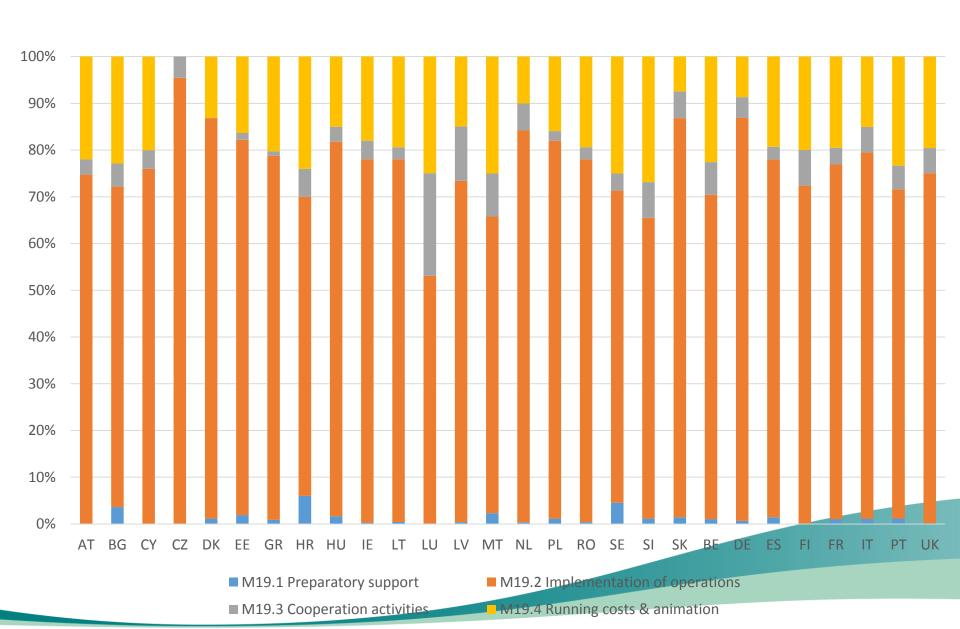
Measure 19 (LEADER/CLLD) - EU28 total public budget allocation by sub-measures



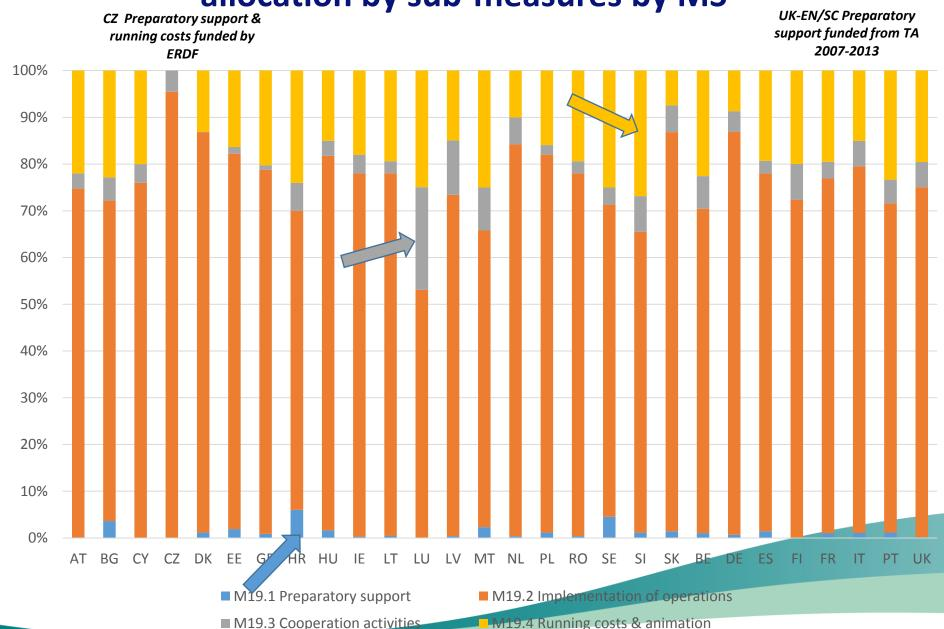
Expected number of LAGs and average budget (total public)



Measure 19 LEADER/CLLD - Total public budget allocation by sub-measures by MS

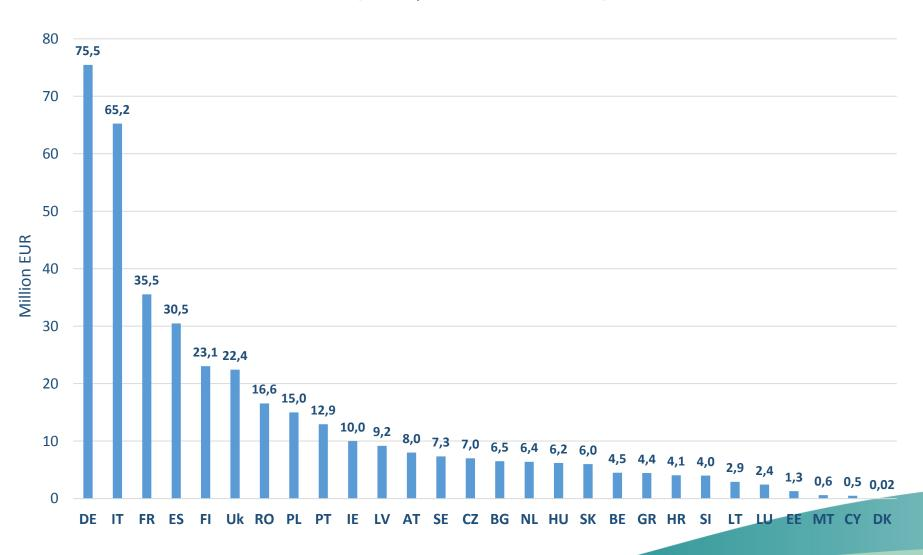


Measure 19 LEADER/CLLD - Total public budget allocation by sub-measures by MS



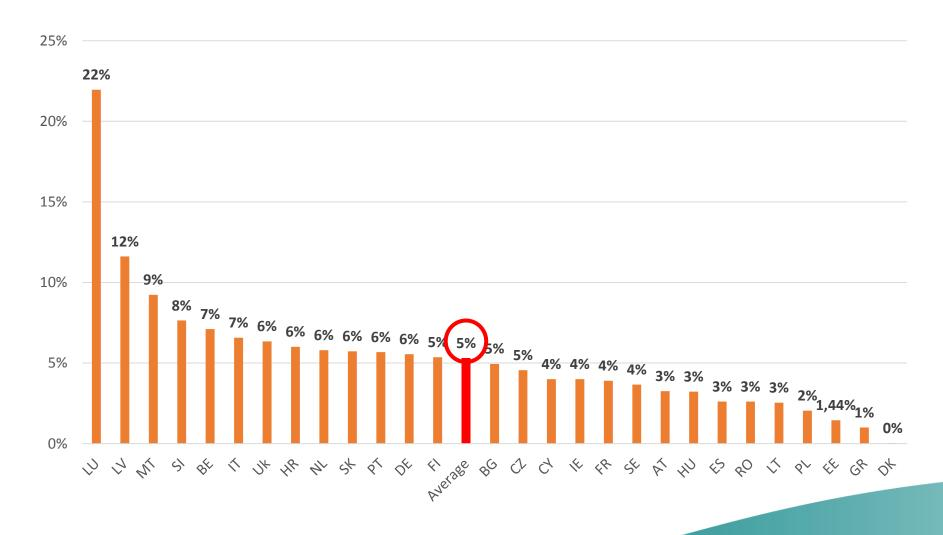
LEADER Cooperation M19.3 Budget allocation per MSs

(Total public, Million Euro)

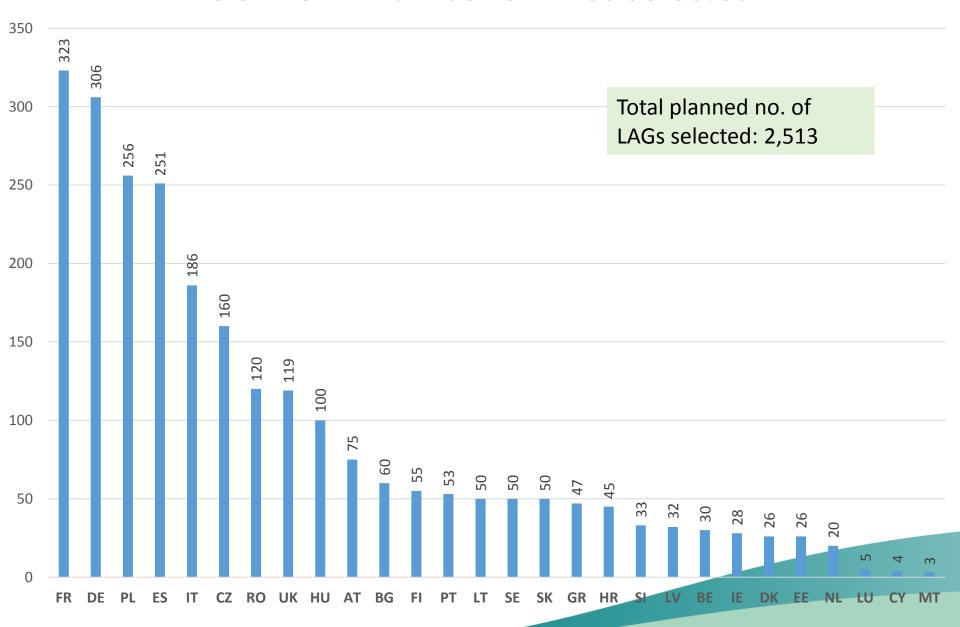


M19.3 Budget share of LEADER budget

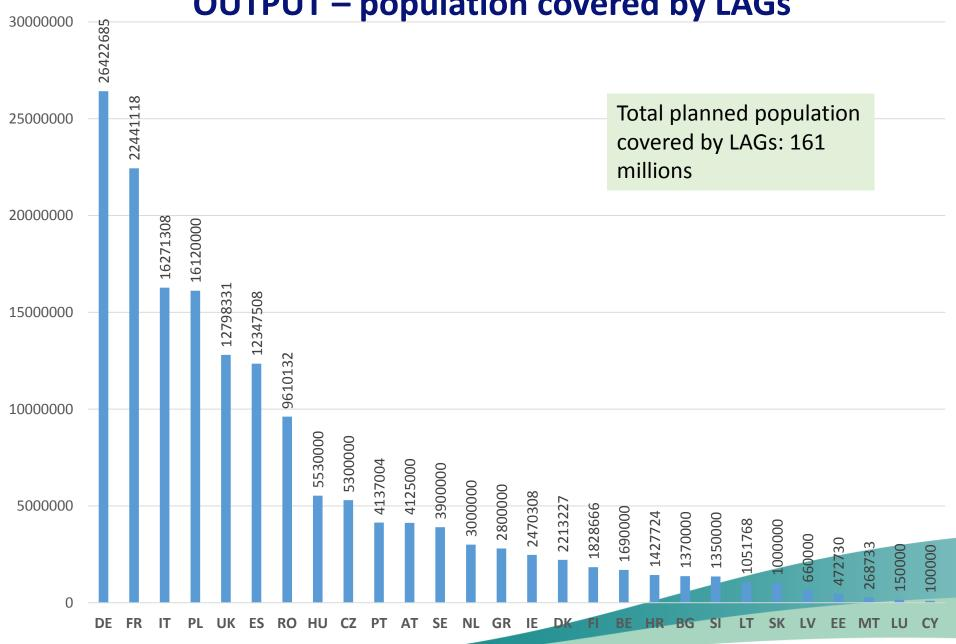
(Total public, Percentage)



OUTPUT - Number of LAGs selected



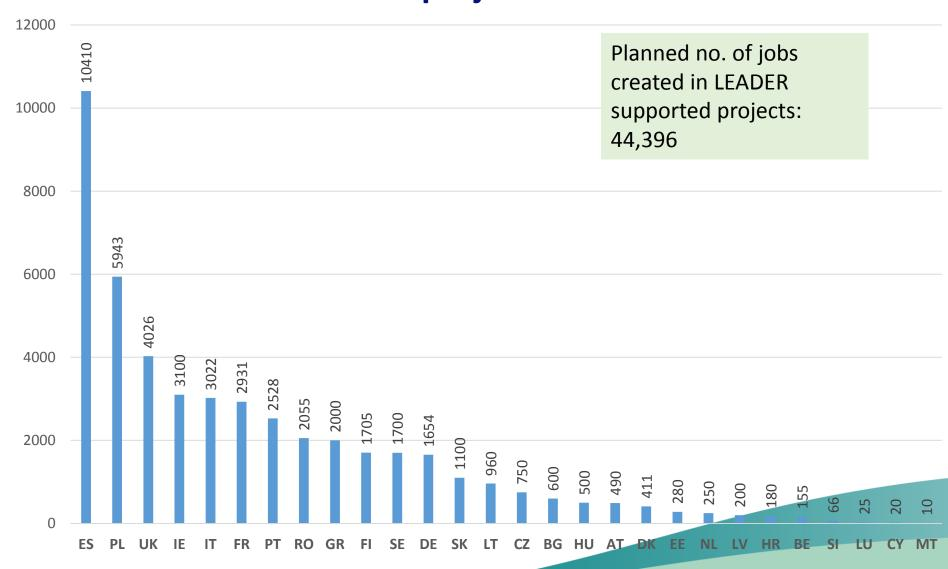




TARGET: percentage of rural population covered by local development strategies



TARGET: Jobs created in LEADER supported projects



Comparing CLLD in ESI Funds

Fund	Total CLLD budget (EU contribution)	No. of MS concerned	Expected no. of LAGs
EMFF	€ 500 M	20	300
EAFRD	€ 7.000 M	28	2500
ERDF	€ 1.200 M	16	Info not
ESF	€ 700 M	13	available

 The following slides are based on a survey carried out by the ENRD CP in January/February 2016

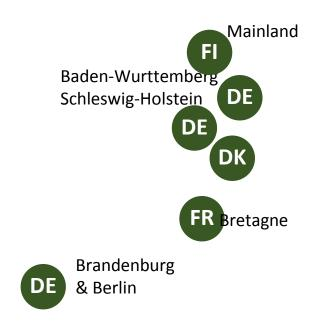
 On-line questionnaire sent to national MAs and forwarded to regional MAs

Responses received on 75 RDPs

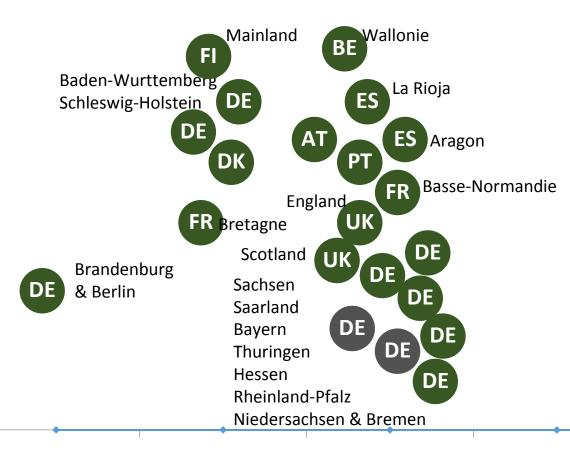
 THANKS to all those who filled it for their effort, especially big thanks to those regionalised MAs who helped us contact the regions!



Dec. 2014 Jan. - Jun. 2015 July - Dec. 2015 January 2016 February 2016



Dec. 2014 Jan. - Jun. 2015 July - Dec. 2015 January 2016 February 2016

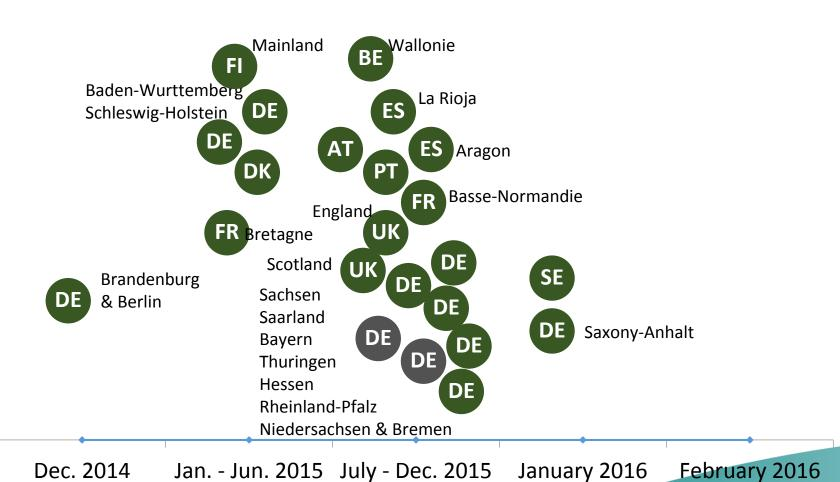


Dec. 2014

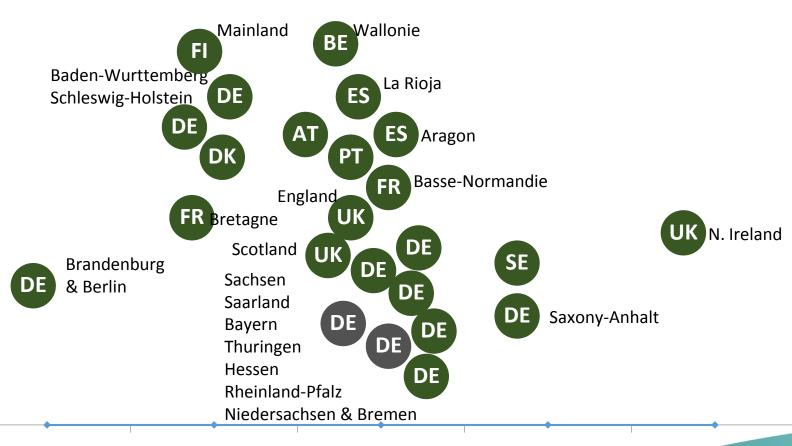
Jan. - Jun. 2015 July - Dec. 2015

January 2016

February 2016



LAGs already in place (24 RDPs)



Dec. 2014

Jan. - Jun. 2015 July - Dec. 2015

January 2016

February 2016

LAGs shortly operational

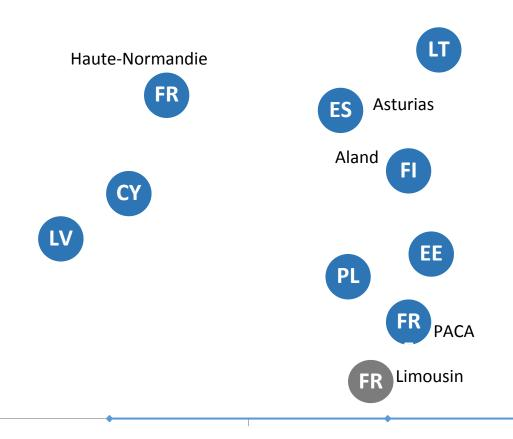
Haute-Normandie







LAGs shortly operational

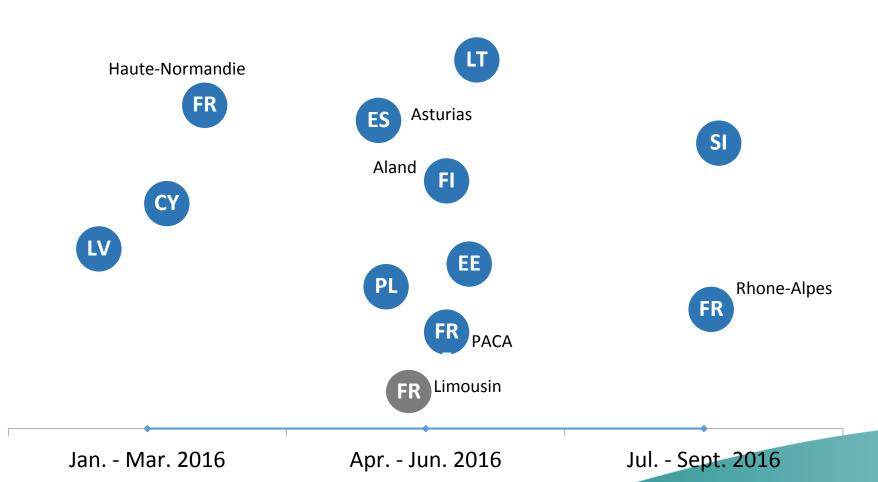


Jan. - Mar. 2016

Apr. - Jun. 2016

Jul. - Sept. 2016

LAGs shortly operational (12 RDPs)



Calls for strategies ongoing



Cantabria





January February March

April

May

June

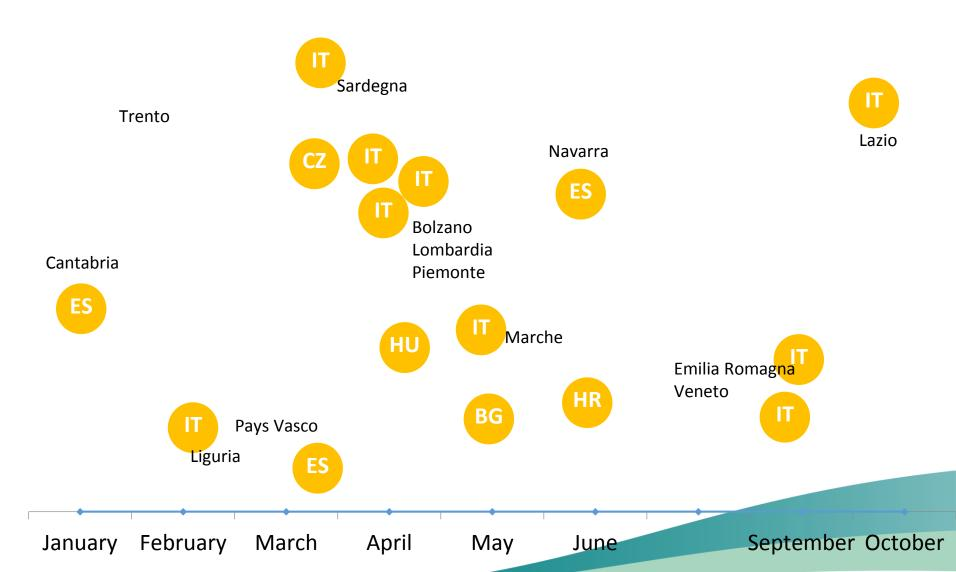
September October

Calls for strategies ongoing

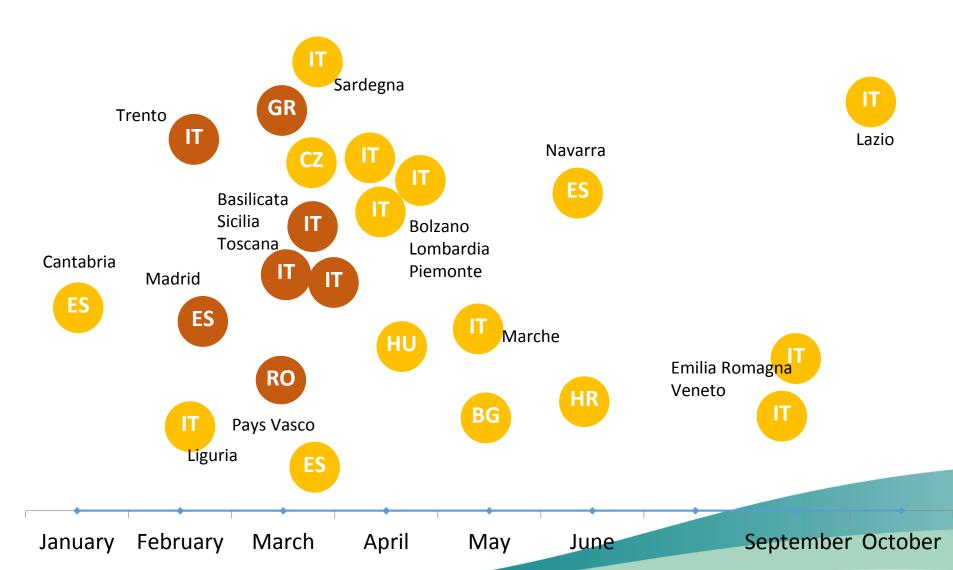


September October

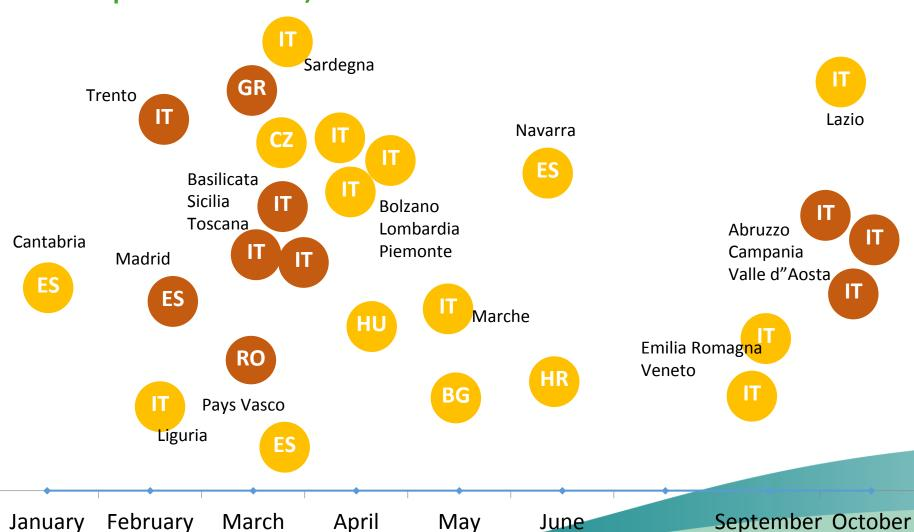
Calls for strategies ongoing (16)



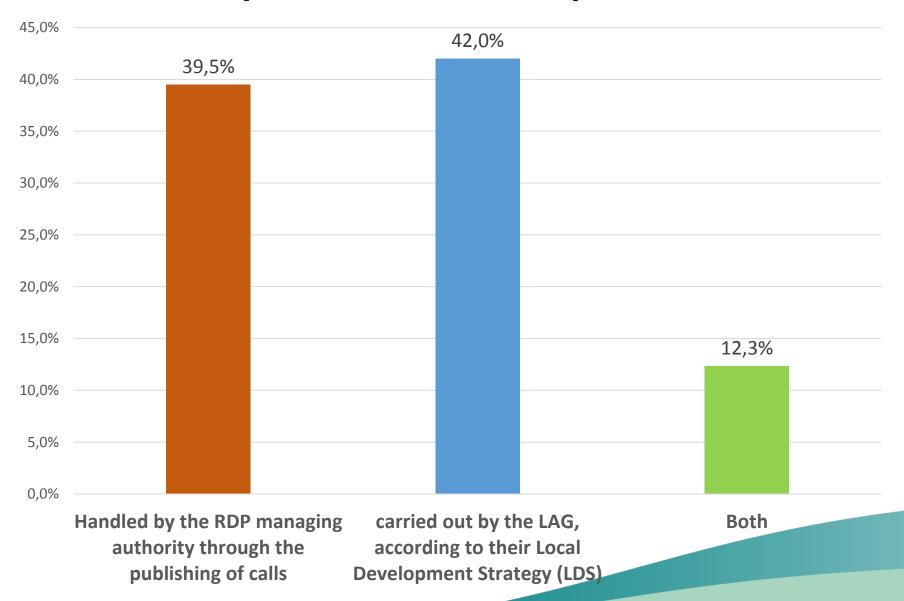
Calls for strategies planned



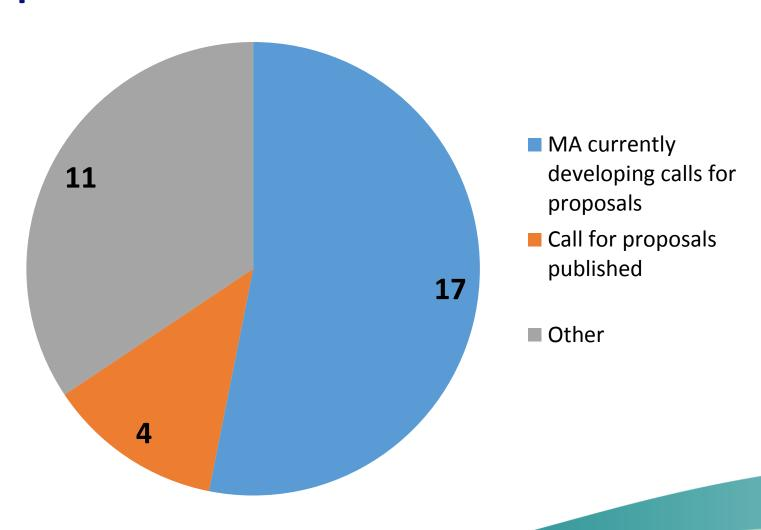
Calls for strategies (16 ongoing + 10 planned)



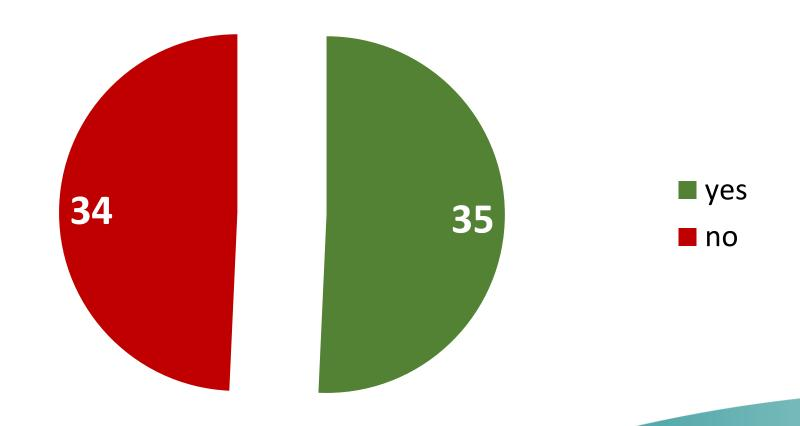
LEADER cooperation selection process:



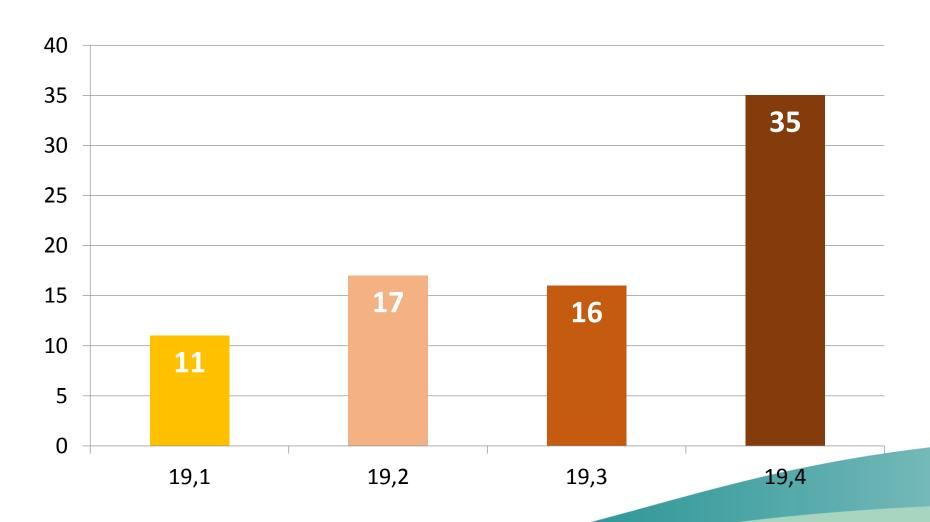
Administrative procedures for LEADER cooperation



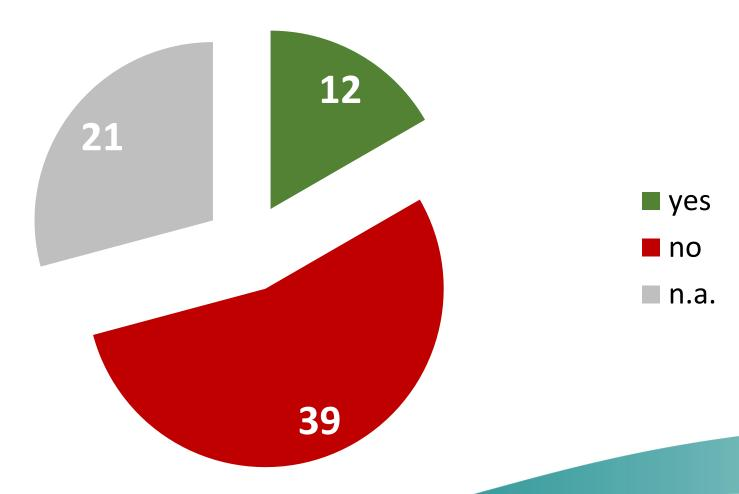
MA planning to use SCO



Using SCO by sub-measure



MA planning to use umbrella projects



Information in the following slides is based primarily on the analysis of a sample of 26 RDP screenings:

- All available national RDP screenings (17)
- Selected regional RDPs (9):
 - BE Flanders and Wallonia
 - DE Saxony Anhalt
 - ES Aragon
 - FI mainland
 - FR Bretagne
 - IT Puglia
 - PT mainland
 - UK England

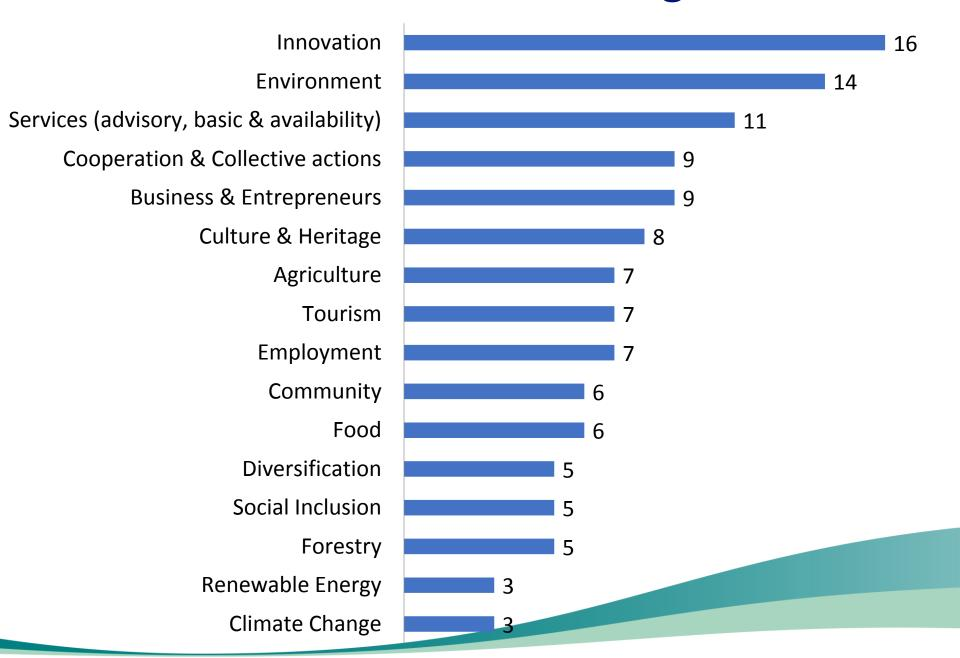
and therefore should be seen as **an approximation**, further work in progress!

Priorities and Needs

```
village
businesses depopulation resources infrastructure opportunities
between supporting employment agriculture investment increase implementation sustainable services activities conditions projects sustainable services activities conditions protection integrated fostering cultural objectives added small public actors order poverty quality objectives added small public actors jobs communities initiatives life forestry better value areas people focus business products support economic basic reducing growth tourism contribute priorities creating territory tool regional improve promoting improving agricultural inclusion population potential increased groups environment innovation creation only enhancing intervention farms
                   depopulation strengthen diversification heritage establishment
                                                                                                                                                                                                                           management
                                                                         intervention
```



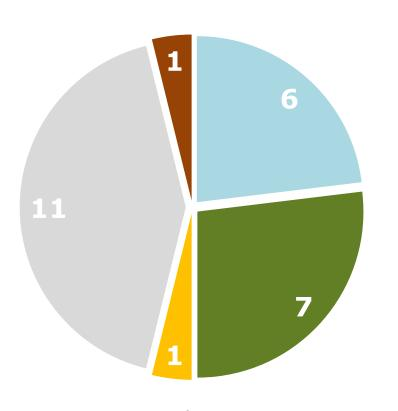
Number of RDPS Containing Theme



Interesting Points on Areas Covered by LEADER/CLLD

- BG option for 'territories with specified characteristics' to be involved in CLLD; broad definition but common characteristics to be 'progressive depopulation and unused economic potential'
- DE Saxony-Anhalt has no restrictions
- DK sophisticated model based on a mixture of minimum 45% of rural area, size of town, distance from urban area and falling employment
- ES Aragon almost whole area eligible but LAGs can justify why they exclude urban areas
- FI possible will pilot a few urban CLLD groups (> 15,000 inhabitants)
- RO LEADER/EAFRD support LDS <20,000 inhabitants while urban CLLD for >20,000 inhabitants under ROP/ERDF

Lead Fund Provisions



Lead Fund:	MS
Envisaged, choce of Fund will depend on LAG choice & type of area	DE(SA), GR, LT, PL, PT, SI
EAFRD	AT, BG, DK, ES(AR), IT(PU), LV, SE
ERDF	CZ
Not using Lead Fund	BE, EE, FI, HR, HU, IE, LU NL, RO, SK, UK(ENG)
Outside ESIF	FR(BR)

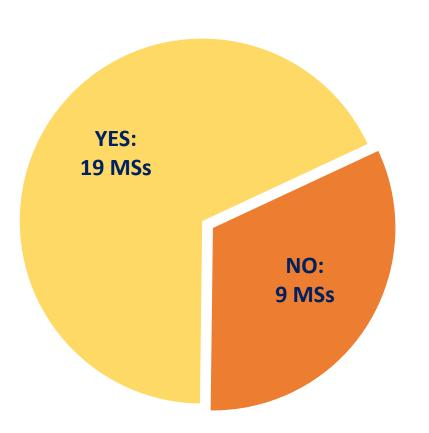
■ Envisaged ■ EAFRD ■ ERDF ■ Not using ■ Outside ESIF

Source: ENRD CP - Screening of 26 sample RDPs

Interesting Points on Lead Fund

- If LDSs are multi-fund then Lead Fund is likely to be used (but not always). Decisions taken at national or individual LAGs level
- In FR Bretagne Lead Fund used from outside ESI funds – Regional Council will provide facilitation support to LDS
- In SI Lead Fund set by which fund has the highest financial contribution in the LAG area
- SK not using Lead Fund majority of LAG running costs funded through ERDF and animation funded through EAFRD

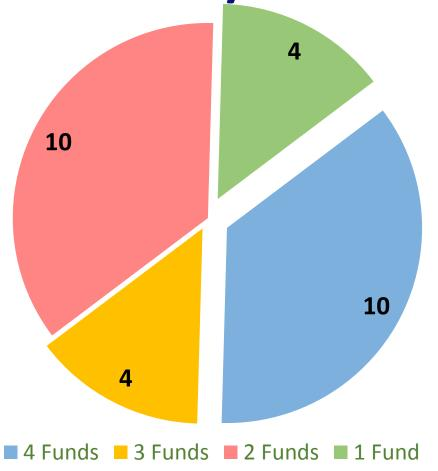
MS Planning to Support Multifunded Strategies



Multifunding:	MS
ALLOWED	AT, BG, CZ, DE, DK, ES, FI, FR, GR, HU IT, LT, LV, PL, PT, SE, SI, SK and UK
NOT ALLOWED	BE, CY, EE, HR, IE, LU, MT NL and RO

ESI Funds used to Support

LEADER/CLLD



Category	MS		
	Multi-fund	Mono-fund	
EAFRD, ERDF, ESF & EMFF	BG, DE, ES, FR, GR, IT, PL, PT, SE, UK		
EAFRD, ERDF & ESF	CZ, HU		
EAFRD, ERDF & EMFF	SI		
EAFRD, EMFF & ESF	LT		
EAFRD & EMFF	CY, DK, FI, LV	EE, HR, IE, RO	
EAFRD & ERDF	AT, SK		
Only EAFRD		BE, LU, NL, MT	

Tasks	Main responsibility of
Overall responsibility for the delivery of LEADER in line with EU Regulations & RDP objectives	MA, PA
Managing calls for LAGs and providing selection criteria	MA, PA
Approval of LDS (some use contracts to define roles)	MA, PA
Provide or run Network Support Unit	MA
Monitoring and Evaluation of LAGs	MA, PA
Define and monitor LAG management &control systems	MA, PA
Eligibility – setting criteria and checking projects	MA, PA
Approval of projects	MA, PA
Approve & open calls for cooperation and LAG projects	MA
Support implementation of LDS	MA, PA
Approve & monitor use of fully transparent project selection criteria	MA
Disburse funds and checks claims	PA
Authorises payments	MA, PA
Keeping financial records	PA

Tasks of PA

- Many RDPs do not differentiate between MA and PA tasks
- Definition of roles of MA and PA do vary between MS (and also within regional MS); some MS require PA only to disburse funding
- PA usually ensure project eligibility; spot checks on projects; ensure no double funding
- UK, LV & CZ: PA makes project approval
- UK & HR: PA calls for LAGs, approves projects and claims and performance manage the LAGs
- In PT definition of MA & PA role still to be decided and will be done at individual LAG level
- RO: PA involved in M&E

LAG responsible for Design and implement LDS (varying degree of autonomy to choose themes) Professional management and administration of the LAG Organising calls for projects Ensure fully transparent project selection criteria are used Assess and select applications for support Build capacity of local actors, both LAG members and project promoters Animate and advise potential applicants Promoting networking across the sector Carry out eligibility checks (sometimes delegated from the PA) Monitor and evaluate implementation of LDS at LAG level Ensure local needs are incorporated to the whole process Monitor projects – ensure coherence with LDS Some LAGs can run their own and cooperation projects Selection of projects – MA/PA usually make final approval

Except in DE Saxony Anhalt where, after selection by national Steering Group, the

LAG are fully autonomous

Thank you for your attention!

www.enrd.eu

