## 2014-2020 Rural Development Programme: Key facts & figures

### **ITALY - BOLZANO**

Version 1 – October 2015

#### 1. General information

	Country	Italy	
Geographical Area	Region	Bolzano	
	Inhabitants (4)	0.5 million	
Rural population (1)	% of total population (4)	100.0 %	
	Density - Inhab/km2 (4)	69.5	
	Km2 (4)	7 400	
Rural area (1)	% of total area (4)	100.0 %	
Agricultural area	Ha (2)	0.2 million	
Total Utilised Agricultural Area (UAA)	% of total territory (5)	32.5 %	
Forest and other	Ha (4)	0.4 million	
wooded land	% of total area (4)	50.0 %	
Total employment	People (2)	0.3 million	
Rural employment (1)	% of total workforce (2)	100.0 %	

Data source: Italy – Bolzano 2014-2020 Rural Development Programme (RDP).

Note: (1) OECD definition applies, including intermediate and predominantly rural regions; (2) 2010 data; (3) 2011 data; (4) 2012 data; (5) 2010, calculation based on 2010 total region territory data.



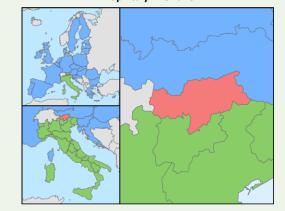


Planned total public expenditure: EUR 366 405 380

Primary sector contribution to Gross Value Added (GVA)	% of total (3)	4.0 %
No of agricultural holdings	No (2)	20 250
Average farm size	ha UAA/holding (2)	11.9
High Nature Value farming	% of total UAA (n/a)	2.6 %
	Index 2000 = 100	70.0
Farmland Birds Index (FBI)	From 2000 to 2012 the FBI m	9

decreased by 30.0 %.

Map: Italy - Bolzano



#### **Examples of expected achievements**

- The RDP will support 6 cooperation projects including support for Operational Groups under the European Innovation Partnership (EIP), and there will be 1 330 places in training courses.
- Concerning farm investments and modernization, support is targeted to dairy farms, with 125 farms receiving RDP support for investments in restructuring or modernization. Almost 6 % of farms will receive young farmers start up support.
- The RDP will encourage farmers to participate in cooperation projects that develop short supply chains and local markets. The province plans to support 20 investment projects in farms and in processing and marketing of agricultural products.
- Around 26 % of the agricultural land will be under management contracts supporting biodiversity, 5.5 % under contracts to improve water management and another 22 % under contracts to contribute to soil erosion management.
- Around 60 % of the allocated EAFRD amount will be used for area-based payments to farmers for using environment/climate friendly land management practices, including organic farming and to areas facing natural constraints.
- On around 14 % of the agricultural land will aim at the reduction of greenhouse gases and ammonia emissions and 8 % of agricultural and forest land will come under management contracts to contribute to carbon sequestration or conservation.
- The RDP will support the establishment of 4 LEADER Local Action Groups (LAGs) and 50 additional jobs will be created by Local Development Strategies (LDSs).

#### **Examples of key challenges**

- · Bolzano, entirely located in the Alps, covers an area of 7 400 km<sup>2</sup> with a number of complex development problems.
- Only 8% of the UAA is used for fruit and wine production, however it has a strategic importance in the province's economy. More than 50% of the gross marketable production in the province comes from this sector.
- Bolzano's main challenges derive from its geographical situation. With the whole territory classified as mountainous, farming is taking place under very difficult conditions, mainly in areas with natural constraints.
- Further environmental challenges in Bolzano are related to the need for a shift towards an innovative and sustainable agriculture and in particular the adaptation of agriculture and forestry to climate change.

Source: DG AGRI, Factsheet on 2014-2020 Rural Development Programme for Bolzano, May 2015 http://ec.europa.eu/agriculture/rural-development-2014-2020/country-files/it/factsheet-bolzano

<sup>\*</sup> European Agricultural Fund for Rural Development (EAFRD)

#### 2. RDP focus areas: planned expenditure, measures and 2023 targets

This section illustrates each rural development priority (P) with a focus on: the indicative budget per Focus Area (FA) and its breakdown by selected measure; and the relation between the indicative planned total public expenditure and the expected 2023 targets set by the Managing Authority for each focus area. The target indicators identified with the country code (IT\_BOL) are specific to the Bolzano Programme.

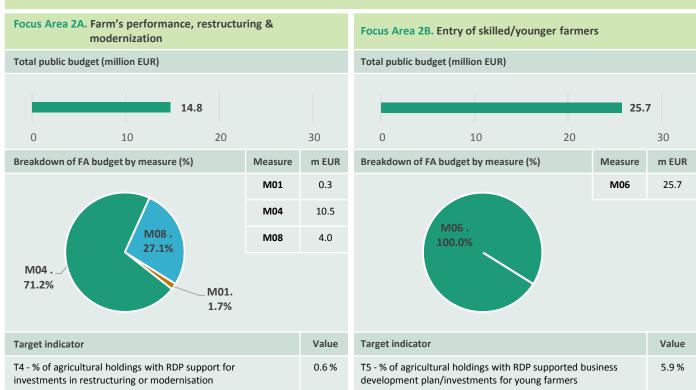
# P1 - Knowledge transfer & innovation: Fostering knowledge transfer and innovation in agriculture, forestry, and rural areas

Priority 1 is considered a cross-cutting priority: the budget under Priorities 2 - 6 contributes to the achievement of Priority 1 targets.

Focus Area 1A. Innovation & cooperation	
Target indicator	Value
T1 - % of expenditure under Articles 14, 15 and 35 of Regulation (EU) No 1305/2013 in relation to the total expenditure for the RDP	0.9 %
Focus Area 1C. Lifelong learning & vocational training	
Target indicator	Value
T3 - Total number of participants trained under Article 14 of Regulation (EU) No 1305/2013	1 330

# Target indicator Target indicator Value T2 - Total number of cooperation operations supported under the cooperation measure (Article 35 of Regulation (EU) No 1305/2013) (groups, networks/clusters, pilot projects...), of which: Nr of EIP operational groups to be supported (establishment and operation)

# P2 – Competitiveness: Enhancing farm viability and competitiveness of all types of agriculture in all regions and promoting innovative farm technologies and sustainable management of forest





#### P4 – Ecosystems management: Restoring, preserving and enhancing ecosystems related to agriculture and forestry

**Focus Areas** Total public budget (million EUR) 4A. Biodiversity's restoration, preservation & enhancement 207.9 4B. Water management 4C. Soil erosion & soil management 0 100 200 300 m EUR **Target indicator** Value Measure Breakdown of FA budget by measure (%) M01 0.3 T8 - % of forest/other wooded area under management 0.2 % contracts supporting biodiversity M04 3.5 M13. T9 - % of agricultural land under management contracts 26.6% 56.3% M08 16.6 supporting biodiversity and/or landscapes M11. M10 61.5 4.3% T10 - % of agricultural land under management contracts 13.0% M01. M11 9.0 to improve water management

M10.

29.6%

22.4%

0.2 %

135.9 m

P3 – Food chain & risk management: Promoting food chain organisation, including processing and marketing of agricultural products, animal welfare and risk management in agriculture

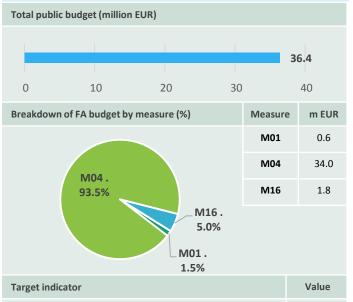
#### Focus Area 3A. Agri-food chain integration & quality

T12 - % of agricultural land under management contracts

to improve soil management and/or prevent soil erosion

T13 - % of forestry land under management contracts to

improve soil management and/or prevent soil erosion



P5 - Resource efficiency & climate: Promoting resource efficiency and supporting the shift towards a low carbon and climate resilient economy in agriculture, food and forestry sectors

M08.

8.0%

0.1%

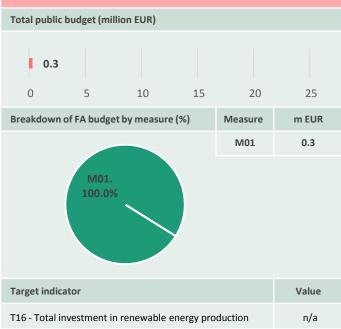
M04.

1.7%

M13

117.0

#### Focus Area 5C. Renewable sources & waste management



**IT - BOLZANO** 

IT\_BOL01 - Total costs of the investments of measure 4 (EUR)



#### P5 - Resource efficiency & climate: Promoting resource efficiency and supporting the shift towards a low carbon and climate resilient economy in agriculture, food and forestry sectors

#### Focus Area 5D. Greenhouse Gas (GHG) & ammonia emissions Total public budget (million EUR) 19.3 10 15 20 25 Breakdown of FA budget by measure (%) Measure m EUR M10 19.3

Total	public budg	get (million El	JR)			
					20.7	
0	5	10	0 :	15	20	25
Break	kdown of FA	budget by m	easure (%)		Measure	m EUR
					M08	1.4
		M10.			M10	19.3
		IVIIIO .				

Focus Area 5E. Carbon conservation & sequestration

93.2%

Target indicator

M10.

**Target** 

strategies

services/infrastructures

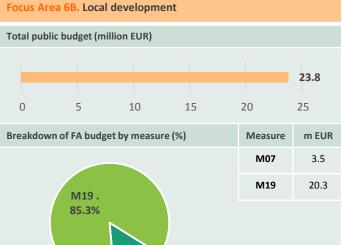
Target indicator	Value
T18 - % of agricultural land under management contracts targeting reduction of GHG and/or ammonia emissions	13.6 %

Target indicator	Value
T19 - % of agricultural and forest land under management contracts contributing to carbon sequestration and	5.4 %

Focus Area 6C. Information & communication technologies (ICT)

M08. 6.8%

## P6 - Social inclusion & local development: Promoting social inclusion poverty reduction and economic development in rural areas



lown of FA budget by measure (%)	Measure	m EUR
	M07	3.5
M19.	M19	20.3
M07 . 14.7%		
indicator		Value

T21 - % of rural population covered by local development

T22 - % of rural population benefiting from improved

T23 - Jobs created in supported projects (LEADER)

1 ocus Arc	Todas Area oci information a communication technologies (iet)						
Total public	budget (mil	lion EUR)					
0	5	10	<b>15.3</b>	20	25		
Breakdown	of FA budge	t by measure	(%)	Measure	m EUR		
				M07	15.3		
	M07 100.0						
Target indic	cator				Value		

T24 - % of rural population benefiting from new or improved

services/infrastructures (ICT)

2.4

**IT - BOLZANO** 

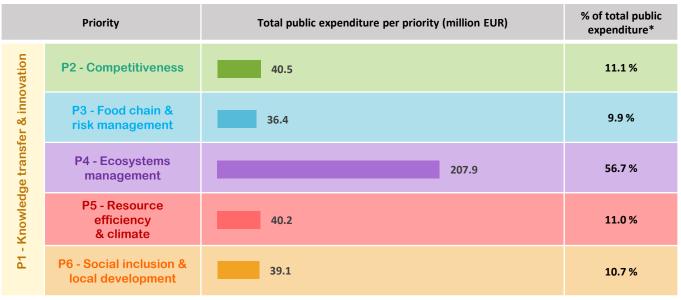
17.5 %

0.2 %

50

#### 3. Planned expenditure per priority

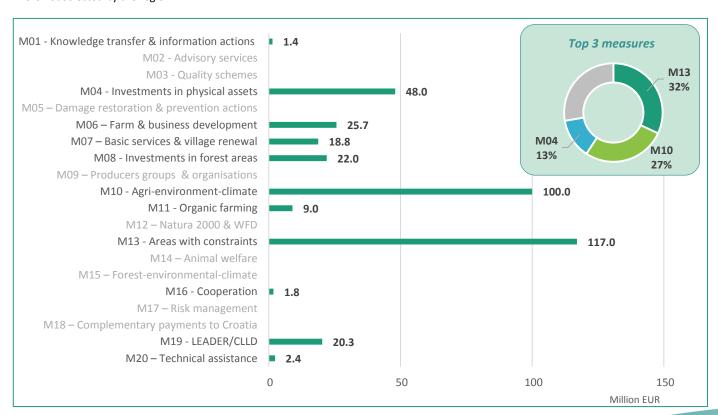
The following table shows how the planned total public expenditure (comprising the EAFRD support and the national contribution) is allocated between rural development priorities. Priority 1 is considered to be cross-cutting and no separate financial allocation is shown as the expenditure is distributed across other focus areas.



<sup>\*</sup> Figures do not add up to 100 % because the budget for technical assistance is not included. The budget for technical assistance is available in Section 4.

#### 4. Planned expenditure per measure (million EUR)

The following chart shows the indicative planned total public expenditure per measure (comprising the EAFRD support and the national contribution). The measures illustrated in the chart are the complete list of measures selected within the RDP. Measures in color light gray were not selected by the region.



# 5. Choice of measures by priority and focus areas

The following chart shows which priorities and focus areas are selected in the Rural Development Programme and the combination of measures used to address them. For each measure the budget breakdown per Focus Area is given. Priority 1 is considered to be crosscutting and no separate financial allocation is shown as the expenditure is distributed across other focus areas. Expenditure under Priority 4 is programmed for the priority as a whole, not for individual focus areas.

Priority	P1 Knowledge transfer & innovation		&	Competi-		Food & r man	P3 Food chain & risk manage- ment		P4 Ecosystems management		P5 Resource efficiency & climate				P6 Social inclusion & local development					
Focus Area	1A - Innovation & cooperation	1B - Links with research & innovation	1C - Lifelong learning & vocational training	2A - Farm's performance, restructuring & modernisation	2B – Entry of skilled/younger farmers	3A - Agri-food chain integration & quality	3B - Risk prevention & management	4A – Biodiversity's restoration, preservation & enhancement	4B - Water management	4C - Soil erosion & soil management	5A - Water use efficiency	5B - Energy use efficiency	5C - Renewable sources & waste management	5D – Greenhous Gas & ammonia emissions	5E - Carbon conservation & sequestration	6A - Diversification & job creation	6B - Local development	6C – ICT - Information & communication technologies	Total	Planned expenditure (million EUR)
M01 - Knowledge transfer & information actions				18%		39%			21%				21%						100%	1.4
M02 - Advisory services																				
M03 - Quality schemes																				
M04 - Investments in physical assets				22%		71%			7%										100%	48.0
M05 – Damage/restoration /prevention actions																				
M06 – Farm & business development					100%														100%	25.7
M07 – Basic services & village renewal																	19%	81%	100%	18.8
M08 - Investments in forest areas				18%					76%						6%				100%	22.0
M09 – Producers groups & organisations																				
M10 - Agri-environment- climate									62%					19%	19%				100%	100.0
M11 - Organic farming									100%										100%	9.0
M12 – Natura 2000 & WFD																				
M13 - Areas with constraints									100%										100%	117.0
M14 – Animal welfare																				
M15 – Forest- environmental-climate																				
M16 - Cooperation						100%													100%	1.8
M17 – Risk management																				
M18 – Complementary payments to Croatia																				
M19 - LEADER/CLLD																	100%		100%	20.3

#### 6. Additional info

Date of RDP approval	26/05/2015
Italian National Rural Network	Rete Rurale Nazionale <u>www.reterurale.it</u>
Managing authority	Dipartimento Agricoltura, Foreste, Protezione civile e Comuni
Paying agency	Organismo Pagatore della Provincia Autonoma di Bolzano
RDP country documents	http://ec.europa.eu/agriculture/rural-development-2014-2020/country-files/it_en.htm
National Partnership Agreement summary	http://ec.europa.eu/contracts_grants/pa/partnership-agreement-italy-summary_en.pdf
Partnership Agreement	http://www.dps.gov.it/it/AccordoPartenariato
Rural Development Regulation 2014-2020	Regulation (EU) Nº 1305/2013 of the European Parliament and of the Council on support for rural development by the European Agricultural Fund for Rural Development (EAFRD) [PDF en]

**Source of information:** All data and the figures presented in this summary come from the European Commission approved version of the Italy - Bolzano 2014-2020 Rural Development Programme. The examples of expected achievements and key challenges on page 1 were retrieved from: DG AGRI, Factsheet on 2014-2020 Rural Development Programme for Bolzano, May 2015.

**Disclaimer:** This document aims to provide an accessible summary of selected RDP content. The information provided should not be considered a comprehensive account of the original RDP content.

**Summary version:** Version 1 **Last updated:** October 2015

Corresponding RDP: IT - Bolzano 2014-2020 RDP, code 2014IT06RDRP002, version 1.3, approved 26/05/2015



ENRD Contact Point
Rue de la Loi, 38 Boîte n.4 - 1040
Brussels, Belgium
Tel. +32 2 801 38 00
email: info@enrd.eu
website: http://enrd.ec.europa.eu/