## 2014-2020 Rural Development Programme: Key facts & figures

### **ITALY - ABRUZZO**

Version 1 - January 2016

#### 1. General information

	Country	Italy			
Geographical Area	Region	Abruzzo			
Rural population (1)	Inhabitants (4)	1.3 million			
	% of total population (4)	100 %			
	Density - Inhab/km2 (4)	124.8			
Rural area (1)	Km2 (4)	10 774			
	% of total area (4)	100 %			
Agricultural area	Ha (2)	0.45 million			
Total Utilised Agricultural Area (UAA)	% of total territory (5)	42.1 %			
Forest and other wooded land	Ha (2)	0.44 million			
	% of total area (2)	40.6 %			
Total employment	People (2)	0.5 million			
Rural employment (1)	% of total workforce (2)	100 %			

Data source: Italy – Abruzzo 2014-2020 Rural Development Programme (RDP). Note: (1) OECD definition applies, including intermediate and predominantly rural regions; (2) 2010 data; (3) 2011 data; (4) 2012 data; (5) 2010, calculation based on 2012 total region territory data.



Primary sector contribution % of total (2) 2.3 % to Gross Value Added (GVA) No of agricultural holdings No (2) 66 840 Average farm size ha UAA/holding (2) 6.8 **High Nature Value farming** % of total UAA (3) 64.0 % Index 2000 = 100 149.1 Farmland Birds Index (FBI) From 2000 to 2012 the FBI measuring the relative abundance of farmland bird species increased by 49.1 %. Map: Italy - Abruzzo

#### **Examples of expected achievements**

- The RDP is expected to fund 43 cooperation projects, including projects under the European Innovation Partnership (EIP) and about 3 400 places in training activities will be available for farmers and foresters.
- Investments in physical assets concern 1 280 farms to support the establishment of young farmers and diversification into non-agricultural activities such as rural tourism and production of renewable energy.
- Abruzzo will support the promotion of quality products and the participation of farmers in quality schemes, as well as investments in the processing and marketing of agricultural products affecting 450 agro-industrial companies.
- Over 20 % of agricultural land will be under agro-environment-climate contracts.
- Support for Local Development Strategies (LDS) under LEADER includes the involvement of almost half of rural areas population and the creation of about 50 additional jobs.

#### **Examples of key challenges**

- A major challenge in terms of competitiveness of agriculture faced by Abruzzo is represented by the pursuit of a higher degree of
  efficiency either through increasing farm size or through cooperation between farms.
- The loss of soil due to water erosion is estimated at about 46 % of the total UAA.
- Another challenge is reversing the trend of marginalization of mountain areas, including the digital divide and poorer internet services in some areas.

Source: DG AGRI, Factsheet on 2014-2020 Rural Development Programme for Abruzzo, November 2015 http://ec.europa.eu/agriculture/rural-development-2014-2020/country-files/it/factsheet-abruzzo\_en.pdf

<sup>\*</sup> European Agricultural Fund for Rural Development (EAFRD)

### 2. RDP focus areas: planned expenditure, measures and 2023 targets

This section illustrates each rural development priority (P) with a focus on: the indicative budget per Focus Area (FA) and its breakdown by selected measure; and the relation between the indicative planned total public expenditure and the expected 2023 targets set by the Managing Authority for each focus area. The target indicators identified with the country code (IT\_ABR) are specific to the Abruzzo Programme.

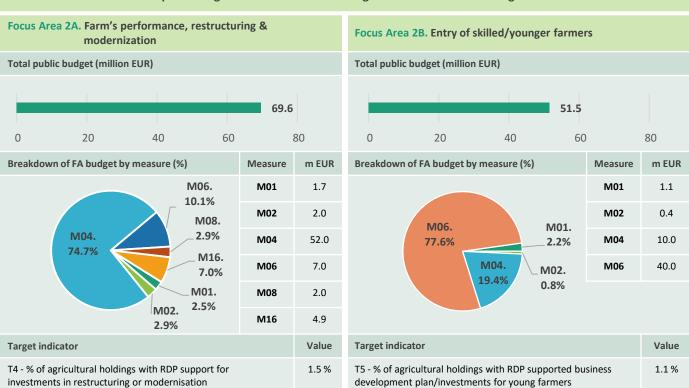
# P1 - Knowledge transfer & innovation: Fostering knowledge transfer and innovation in agriculture, forestry, and rural areas

Priority 1 is considered a cross-cutting priority: the budget under Priorities 2 - 6 contributes to the achievement of Priority 1 specific targets.

Focus Area 1A. Innovation & cooperation					
Target indicator	Value				
T1 - % of expenditure under Articles 14, 15 and 35 of Regulation (EU) No 1305/2013 in relation to the total expenditure for the RDP	5.6 %				
Focus Area 1C. Lifelong learning & vocational training					
Target indicator	Value				
T3 - Total number of participants trained under Article 14 of Regulation (EU) No 1305/2013	3 405				

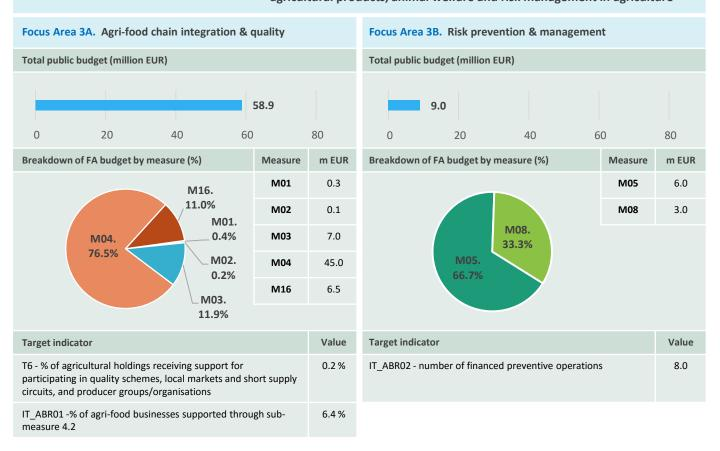
# Target indicator Target indicator Value T2 - Total number of cooperation operations supported under the cooperation measure (Article 35 of Regulation (EU) No 1305/2013) (groups, networks/clusters, pilot projects...), of which: Nr of EIP operational groups to be supported (establishment and operation)

# P2 – Competitiveness: Enhancing farm viability and competitiveness of all types of agriculture in all regions and promoting innovative farm technologies and sustainable management of forest





# P3 – Food chain & risk management: Promoting food chain organisation, including processing and marketing of agricultural products, animal welfare and risk management in agriculture

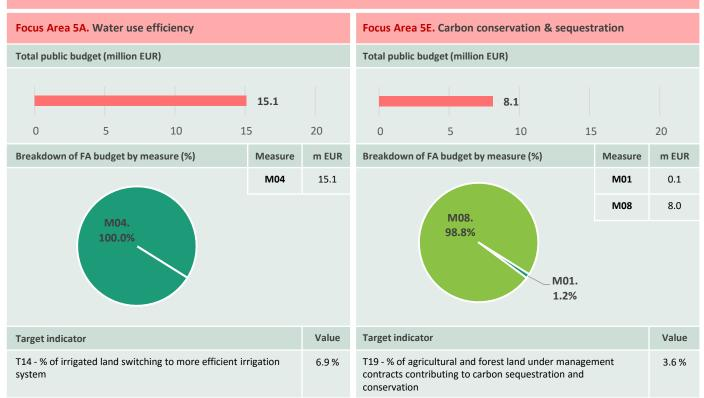


# P4 – Ecosystems management: Restoring, preserving and enhancing ecosystems related to agriculture and forestry

Focus Areas	Total public budget (million EUR)										
<ul><li>4A. Biodiversity's restoration, preservation &amp; enhancement</li><li>4B. Water management</li><li>4C. Soil erosion &amp; soil management</li></ul>		0		50	100		<b>39.5</b> 50				
Target indicator	Value	Breakdown of	FA budget by	measure (%	)	Measure	m EUR				
T8 - % of forest/other wooded area under management	0.9 %					M01	0.8				
contracts supporting biodiversity											
T9 - % of agricultural land under management contracts supporting biodiversity and/or landscapes	18.6 %		M11.		M13. 28.7%	M04	4.0				
	42.50/		21.5%	Y		M07	3.3				
T10 - % of agricultural land under management contracts to improve water management	13.5 %				M16.	M10	55.9				
· · · · · · · · · · · · · · · · · ·	20.7 %		M10.		2.2%	M11	30.0				
T12 - % of agricultural land under management contracts to improve soil management and/or prevent soil erosion	20.7 %		40.170		M01. 0.6%	M13	40.0				
					_M02.	M16	3.0				
			M07. 2.4%	=:370	1.8%						



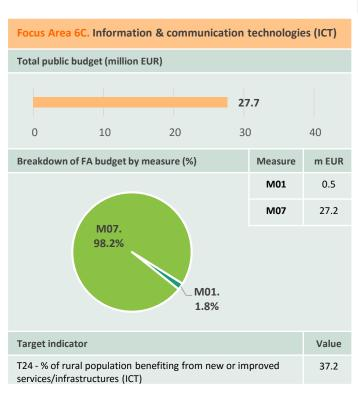
# P5 - Resource efficiency & climate: Promoting resource efficiency and supporting the shift towards a low carbon and climate resilient economy in agriculture, food and forestry sectors





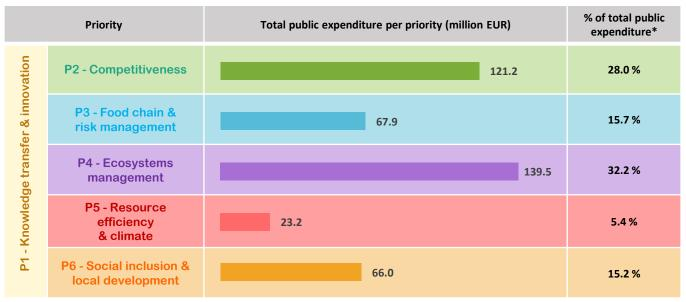
# P6 - Social inclusion & local development: Promoting social inclusion poverty reduction and economic development in rural areas

#### Focus Area 6A. Diversification & job creation Focus Area 6B. Local development Total public budget (million EUR) Total public budget (million EUR) 6.3 32.0 0 20 30 40 10 20 30 40 10 Breakdown of FA budget by measure (%) Measure m EUR Breakdown of FA budget by measure (%) Measure m EUR M01 M07 8.0 0.15 M02 M19 24.0 0.15 M06. M19. 95.2% M06 6.0 75.0% M01. 2.4% M02. 2.4% Value **Target indicator** Value **Target indicator** T20 - Jobs created in supported projects 100 37.5 % T21 - % of rural population covered by local development strategies 2.5 % T22 - % of rural population benefiting from improved services/infrastructures 50 T23 - Jobs created in supported projects (LEADER)



## 3. Planned expenditure per priority

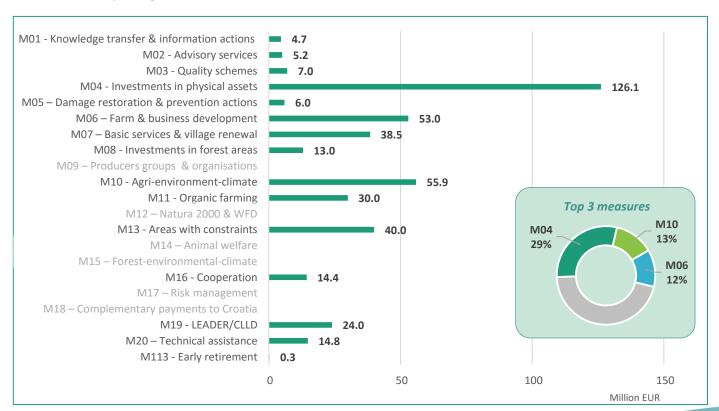
The following table shows how the planned total public expenditure (comprising the EAFRD support and the national contribution) is allocated between rural development priorities. Priority 1 is considered to be cross-cutting and no separate financial allocation is shown as the expenditure is distributed across other focus areas.



<sup>\*</sup> Figures do not add up to 100 % because the budget for technical assistance is not included. The budget for technical assistance is available in Section 4.

## 4. Planned expenditure per measure (million EUR)

The following chart shows the indicative planned total public expenditure per measure (comprising the EAFRD support and the national contribution). The measures illustrated in the chart are the complete list of measures selected within the RDP. Measures in color light gray were not selected by the region.



## 5. Choice of measures by priority and focus areas

The following chart shows which priorities and focus areas are selected in the RDP and the combination of measures used to address them. For each measure the budget breakdown per focus area is given. Priority 1 is considered to be cross-cutting and no separate financial allocation is shown as the expenditure is distributed across other focus areas. Expenditure under Priority 4 is programmed for the priority as a whole, not for individual focus areas.

Priority	tr	P1 nowled ansfer novatio	&	P Com tiver	peti-	Food & r man	chain risk age- ent	P4 Ecosystems management		P5 Resource efficiency & climate			&	P6 Social inclusion & local development						
Focus Area	1A - Innovation & cooperation	1B - Links with research & innovation	1C - Lifelong learning & vocational training	2A - Farm's performance, restructuring & modernisation	2B – Entry of skilled/younger farmers	3A - Agri-food chain integration & quality	3B - Risk prevention & management	4A – Biodiversity's restoration, preservation & enhancement	4B - Water management	4C - Soil erosion & soil management	5A - Water use efficiency	5B - Energy use efficiency	5C - Renewable sources & waste management	5D - Greenhouse Gas & ammonia emissions	5E - Carbon conservation & sequestration	6A - Diversification & job creation	6B - Local development	6C – ICT - Information & communication technologies	Total	Planned expenditure (million EUR)
M01 - Knowledge transfer & information actions				37%	24%	5%			17%						2%	3%		11%	100%	4.7
M02 - Advisory services				39%	8%	2%			49%							3%			100%	5.2
M03 - Quality schemes							100%												100%	7.0
M04 - Investments in physical assets				41%	8%	36%			3%		12%								100%	126.1
M05 – Damage/restoration /prevention actions							100%												100%	6.0
M06 – Farm & business development				13%	76%											11%			100%	53.0
M07 – Basic services & village renewal									9%								21%	70%	100%	38.5
M08 - Investments in forest areas				15%			23%								62%				100%	13.0
M09 – Producers groups & organisations																				
M10 - Agri-environment- climate									100%										100%	55.9
M11 - Organic farming									100%										100%	30.0
M12 – Natura 2000 & WFD																				
M13 - Areas with constraints									100%										100%	40.0
M14 – Animal welfare																				
M15 – Forest- environmental-climate																				
M16 - Cooperation				34%		45%			21%										100%	14.4
M17 – Risk management																				
M18 – Complementary payments to Croatia																				
M19 - LEADER/CLLD																	100%		100%	24.0

### 6. Additional info

Date of RDP approval	13/11/2015
Italian National Rural Network	Rete Rurale Nazionale www.reterurale.it
Managing authority	Autorità di Gestione del Programma di Sviluppo Rurale (PSR) della Regione Abruzzo
Paying agency	Agenzia per le Erogazioni in Agricoltura (AGEA)
Coordination body	1
RDP country documents	http://ec.europa.eu/agriculture/rural-development-2014-2020/country-files/it_en.htm
National Partnership Agreement summary	http://ec.europa.eu/contracts_grants/pa/partnership-agreement-italy-summary_en.pdf
Partnership Agreement	http://www.dps.gov.it/it/AccordoPartenariato
Rural Development Regulation 2014-2020	Regulation (EU) Nº 1305/2013 of the European Parliament and of the Council on support for rural development by the European Agricultural Fund for Rural Development (EAFRD) [PDF en]

**Source of information:** All data and the figures presented in this summary come from the European Commission approved version of Italy - Abruzzo 2014-2020 Rural Development Programme. The examples of expected achievements and key challenges on page 1 were retrieved from: DG AGRI, Factsheet on 2014-2020 Rural Development Programme for Abruzzo, November 2015.

**Disclaimer:** This document aims to provide an accessible summary of selected RDP content. The information provided should not be considered a comprehensive account of the original RDP content.

Summary version: Version 1
Last updated: January 2016

Corresponding RDP: Abruzzo 2014-2020 RDP, code 2014IT06RDRP001, version 1.2, approved 13/11/2015.



ENRD Contact Point
Rue de la Loi, 38 Boîte n.4 - 1040
Brussels, Belgium
Tel. +32 2 801 38 00
email: info@enrd.eu
website: http://enrd.ec.europa.eu/