#### 2014-2020 Rural Development Programme: Key facts & figures

#### FRANCE – PAYS DE LA LOIRE

Version 1 - December 2015

#### 1. General information

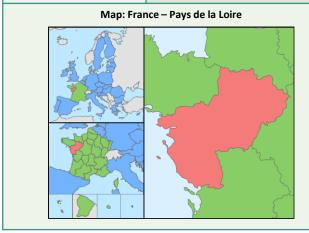
	Country	France		
Geographical Area	Region	Pays de la Loire		
	Inhabitants (6)	2.3 million		
Rural population (1)	% of total population (4)	64.1 %		
	Density - Inhab/km2 (7)	92.2		
Rural area (1)	Km2 (5)	25 249		
Kurai area (±)	% of total area (5)	78.7 %		
Agricultural area	На (3)	2.1 million		
Total Utilised Agricultural Area (UAA)	% of total territory (8)	65.6 %		
Forest and other	На (3)	0.4 million		
wooded land	% of total area (3)	11.9 %		
Total employment	People (3)	1.5 million		
Rural employment (1)	% of total workforce (3)	61.7 %		

Data source: France – Pays de la Loire 2014-2020 Rural Development Programme (RDP). Note: (1) OECD definition applies, including intermediate and predominantly rural regions; (2) 2009 data; (3) 2010 data; (4) 2011 data; (5) 2012 data; (6) 2011 based on 2012 total number of region's inhabitants (7) 2011 based on 2012 rural area; (8) 2010, based on 2012 total region territory data.



National contribution: EUR 316 046 914 Planned total public expenditure: EUR 773 662 768

Primary sector contribution to Gross Value Added (GVA)	% of total (3)	2.8 %		
No of agricultural holdings	No (3)	34 360		
Average farm size	ha UAA/holding (3)	61.2		
High Nature Value farming	% of total UAA (3)	10.4 %		
	Index 2000 = 100	79.5		
Farmland Birds Index (FBI)	From 2000 to 2009 the FBI m relative abundance of farmla decreased by 20.5 %.	9		



#### **Examples of expected achievements**

- The RDP will support the implementation of 29 cooperation projects including 20 operational groups within the framework of the European Innovation Partnership (EIP) "Agricultural Productivity and Sustainability".
- The RDP aims to promote the renewal of 15 % of farms by the installation of young farm managers with the goal of reaching 5 175 farms managed by young people under 40 years old.
- Agro-environmental and climate measures will be used by the RDP to promote the development of agricultural practices that are
  more friendly to the natural resources and will target about 250 000 ha (12 % of the total agricultural area), helping to preserve
  biodiversity, water and soil resources.
- The RDP will support conversion and maintenance of organic farming on 5.4 % of farmland by 2023.
- About 12 % of the PDR resources will be dedicated to LEADER. 28 LEADER Local Action Groups (LAGs) will be set up and their Local Development Strategies will cover 77 % of the region's rural population.

#### **Examples of key challenges**

- · The economy of the Pays de la Loire region is slightly more industrialised and more agricultural than the average for France.
- The regional industry is still dependent on food processing, shipbuilding, electromechanical industries which is a vulnerability factor in a competitive environment.
- Barely 7 % of the region's agricultural area is classified as areas with natural constraints, particularly the wetlands. The survival of
  farms in these areas depends on the maintenance of the ecosystem and of the particular landscape between them.

Source: DG AGRI, *Factsheet on 2014-2020 Rural Development Programme for Pays de la Loire*, August 2015 http://ec.europa.eu/agriculture/rural-development-2014-2020/country-files/fr/factsheet-pays-de-la-loire fr.pdf

<sup>\*</sup> European Agricultural Fund for Rural Development (EAFRD)

#### 2. RDP focus areas: planned expenditure, measures and 2023 targets

This section illustrates each rural development priority (P) with a focus on: the indicative budget per Focus Area (FA) and its breakdown by selected measure; and the relation between the indicative planned total public expenditure and the expected 2023 targets set by the Managing Authority for each focus area.

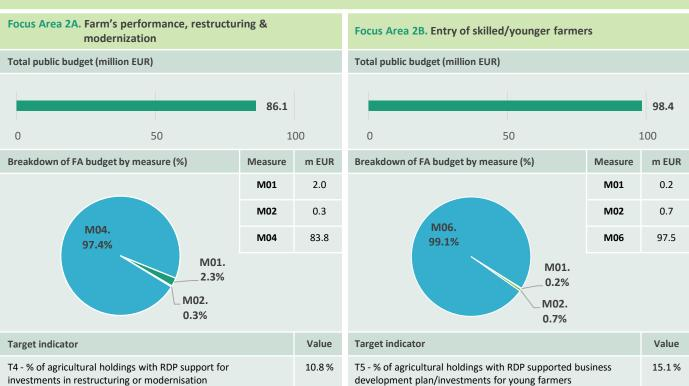
### P1 - Knowledge transfer & innovation: Fostering knowledge transfer and innovation in agriculture, forestry, and rural areas

Priority 1 is considered a cross-cutting priority: the budget under Priorities 2 to 6 contributes to the achievement of Priority 1 specific targets.

Focus Area 1A. Innovation & cooperation	
Target indicator	Value
T1 - % of expenditure under Articles 14, 15 and 35 of Regulation (EU) No 1305/2013 in relation to the total expenditure for the RDP	1.9%
Focus Area 1C. Lifelong learning & vocational training	
Target indicator	Value
T3 - Total number of participants trained under Article 14 of Regulation (EU) No 1305/2013	9 200

# Target indicator Value T2 - Total number of cooperation operations supported under the cooperation measure (Article 35 of Regulation (EU) No 1305/2013) (groups, networks/clusters, pilot projects...), of which: Nr of EIP operational groups to be supported (establishment and operation)

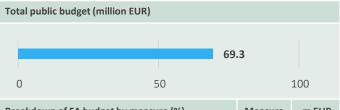
## P2 – Competitiveness: Enhancing farm viability and competitiveness of all types of agriculture in all regions and promoting innovative farm technologies and sustainable management of forest

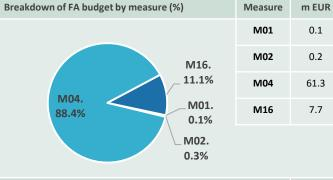




#### P3 – Food chain & risk management: Promoting food chain organisation, including processing and marketing of agricultural products, animal welfare and risk management in agriculture

#### Focus Area 3A. Agri-food chain integration & quality



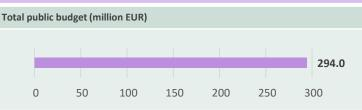


Target indicator	Value
T6 - % of agricultural holdings receiving support for participating in quality schemes, local markets and short supply circuits, and producer groups/organisations	7.3 %

#### P4 – Ecosystems management: Restoring, preserving and enhancing ecosystems related to agriculture and forestry

Focus Areas	
<ul> <li>4A. Biodiversity's restoration, preservation &amp; enhancement</li> <li>4B. Water management</li> <li>4C. Soil erosion &amp; soil management</li> </ul>	
Target indicator	Value
TO 0/ of action by well level wedge account and account	

Target indicator	Value
T9 - % of agricultural land under management contracts supporting biodiversity and/or landscapes	11.5 %
T10 - % of agricultural land under management contracts to improve water management	11.4 %
T12 - % of agricultural land under management contracts to improve soil management and/or prevent soil erosion	9.0 %

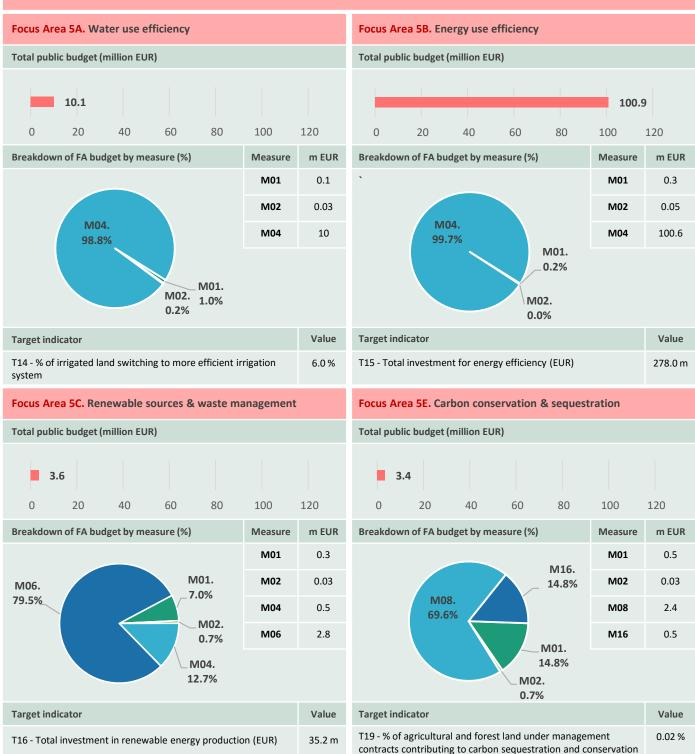


Breakdown of FA budget by measure (%)	Measure	m EUR
	M01	1.6
	M02	0.3
M11.	M04	0.5
M10.	M07	3.6
M13. 	M10	185.9
M01.	M11	81.6
0.5%	M13	20.5
M07. M02. M04. 1.2% 0.1%		

FR - Pays de la Loire



## P5 - Resource efficiency & climate: Promoting resource efficiency and supporting the shift towards a low carbon and climate resilient economy in agriculture, food and forestry sectors





## P6 - Social inclusion & local development: Promoting social inclusion poverty reduction and economic development in rural areas

#### Focus Area 6B. Local development

#### Total public budget (million EUR)

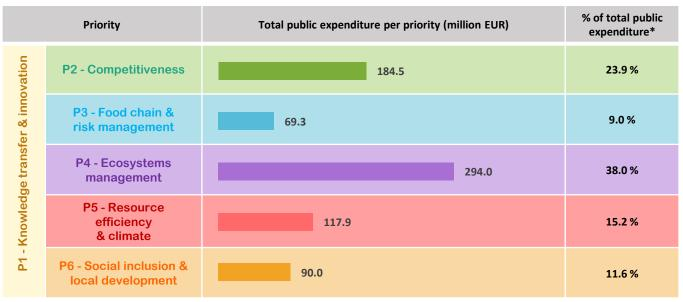


	M19	90
M19.		
100.0%		

Target indicator	Value
T21 - % of rural population covered by local development strategies	77.6 %
T23 - Jobs created in supported projects (LEADER)	150

#### 3. Planned expenditure per priority

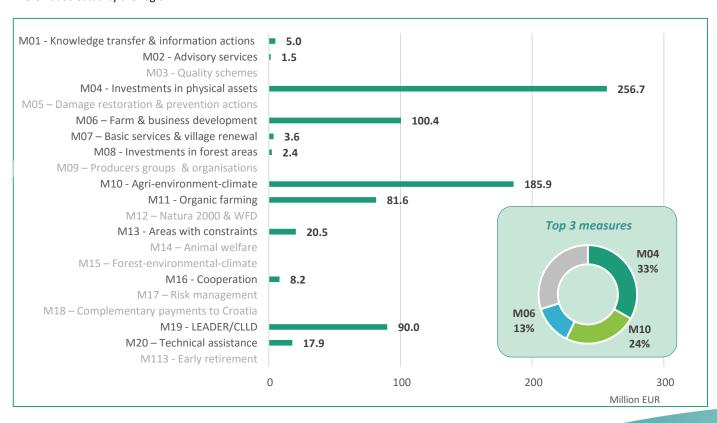
The following table shows how the planned total public expenditure (comprising the EAFRD support and the national contribution) is allocated between rural development priorities. Priority 1 is considered to be cross-cutting and no separate financial allocation is shown as the expenditure is distributed across other focus areas.



<sup>\*</sup> Figures do not add up to 100 % because the budget for technical assistance is not included. The budget for technical assistance is available in Section 4.

#### 4. Planned expenditure per measure (million EUR)

The following chart shows the indicative planned total public expenditure per measure (comprising the EAFRD support and the national contribution). The measures illustrated in the chart are the complete list of measures selected within the RDP. Measures in color light gray were not selected by the region.



#### 5. Choice of measures by priority and focus areas

The following chart shows which priorities and focus areas are selected in the RDP and the combination of measures used to address them. For each measure the budget breakdown per focus area is given. Priority 1 is considered to be cross-cutting and no separate financial allocation is shown as the expenditure is distributed across other focus areas. Expenditure under Priority 4 is programmed for the priority as a whole, not for individual focus areas.

Priority	tr	P1 nowled ansfer novati	&	Com	2 peti- ness	Food & r man	chain risk age- ent	Ecosys		P4 Ecosystems management		Ecosystems Resource efficiency &		cosystems Resource efficiency & inclusion & loc		Ecosystems		Ecosystems		Resource efficien							
Focus Area	1A - Innovation & cooperation	1B - Links with research & innovation	1C - Lifelong learning & vocational training	2A - Farm's performance, restructuring & modernisation	2B – Entry of skilled/younger farmers	3A - Agri-food chain integration & quality	3B - Risk prevention & management	4A – Biodiversity's restoration, preservation & enhancement	4B - Water management	4C - Soil erosion & soil management	5A - Water use efficiency	5B - Energy use efficiency	5C - Renewable sources & waste management	5D - Greenhouse Gas & ammonia emissions	5E - Carbon conservation & sequestration	6A - Diversification & job creation	6B - Local development	6C – ICT - Information & communication technologies	Total	Planned expenditure (million EUR)							
M01 - Knowledge transfer & information actions				40%	4%	2%			32%		2%	5%	5%		10%				100%	5.0							
M02 - Advisory Services				17%	45%	14%			17%		2%	3%	2%		2%				100%	1.5							
M03 - Quality Schemes																											
M04 - Investments in physical assets				33%		24%			0.2%		4%	39%	0.2%						100%	256.7							
M05 – Damage/restoration /prevention actions																											
M06 – Farm & business development					97%								3%						100%	100.4							
M07 – Basic services & village renewal									100%										100%	3.6							
M08 - Investments in forest areas															100%				100%	2.4							
M09 – Producers groups & organisations																											
M10 - Agri-environment- climate									100%										100%	185.9							
M11 - Organic Farming									100%										100%	81.6							
M12 – Natura 2000 & WFD																											
M13 - Areas with constraints									100%										100%	20.5							
M14 – Animal Welfare																											
M15 – Forest- environmental-climate																											
M16 - Cooperation						94%									6%				100%	8.2							
M17 – Risk management																											
M18 – Complementary payments to Croatia																											
M19 - LEADER/CLLD																	100%		100%	90.0							

#### 6. Additional info

Date of RDP approval	28/08/2015
French National Rural Network	Le Réseau Rural Français <a href="http://www.reseaurural.fr/">http://www.reseaurural.fr/</a>
Managing authority	Conseil régional des Pays de la Loire
Paying agency	Agence de services et de paiement
Coordination body	Agence de Services et de Paiement / Mission de coordination des organismes payeurs des fonds agricoles
RDP country documents	http://ec.europa.eu/agriculture/rural-development-2014-2020/country-files/fr_en.htm
National Partnership Agreement summary	http://ec.europa.eu/contracts_grants/pa/partnership-agreement-france-summary_en.pdf
Partnership Agreement	http://www.europe-en-france.gouv.fr/L-Europe-s-engage/Accord-de-partenariat
Rural Development Regulation 2014-2020	Regulation (EU) Nº 1305/2013 of the European Parliament and of the Council on support for rural development by the European Agricultural Fund for Rural Development (EAFRD) [PDF en ]

**Source of information:** All data and the figures presented in this summary come from the European Commission approved version of the France – Pays de la Loire 2014-2020 Rural Development Programme. The examples of expected achievements and key challenges on page 1 were retrieved from: DG AGRI, Factsheet on 2014-2020 Rural Development Programme for Pays de la Loire, August 2015.

**Disclaimer:** This document aims to provide an accessible summary of selected RDP content. The information provided should not be considered a comprehensive account of the original RDP content.

Summary version: Version 1
Last updated: December 2015

Corresponding RDP: Pays de la Loire 2014-2020 RDP, code 2014FR06RDRP052, version 1.3, approved 28/08/2015.



ENRD Contact Point
Rue de la Loi, 38 Boîte n.4 - 1040
Brussels, Belgium
Tel. +32 2 801 38 00
email: info@enrd.eu
website: http://enrd.ec.europa.eu/