

Rural Development Programme 2014-2020: Key facts & figures

FINLAND - MAINLAND

Version 1 – September 2015

1. General information

	Country	Finland				
Geographical Area	Region	Mainland				
Rural population (1) Rural area (1)	Inhabitants (3)	3.8 million				
	% of total population (3)	71.1 %				
	Density - Inhab/km2 (3)	11.7				
	Km2 (3)	327 420				
	% of total area (3)	97.2 %				
Agricultural area Total Utilised Agricultural Area (UAA)	Ha (2)	2.3 million				
	% of total territory (2)	6.7 %				
Forest and other	Ha (2)	23.1 million				
wooded land	% of total area (2)	76.1 %				
Total employment	People (2)	2.5 million				
Rural employment	% of total workforce (2)	37.9 %				

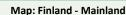
Data source: FI-Mainland 2014-2020 Rural Development Programme (RDP). Note: (1) OECD definition applies, including intermediate and predominantly rural regions; (2) 2010 data; (3) 2012 data.



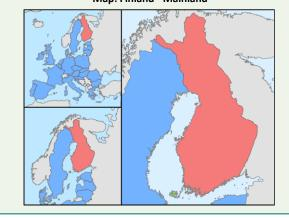
National contribution: EUR 5 905 632 419

Planned total public expenditure: EUR 8 265 331 757

Primary sector contribution to Gross Value Added (GVA)	% of total (2)	2.9 %					
No of agricultural holdings	No (3)	58 607					
Average farm size	ha UAA/holding (2)	35.9					
High Nature Value farming	% of total UAA (2)	7.9 %					
	Index 2000 = 100	107.6					
Farmland Birds Index (FBI)	From 2000 to 2008 the FBI measuring the						



increased by 7.6 %.



* European Agricultural Fund for Rural Development (EAFRD) Examples of expected achievements

- RDP support will aim to reduce the harmful environmental impacts of agricultural activities on the soil, surface and ground water and air by promoting the use of environmentally-friendly practices and taking care of growing conditions. More than 81 % of agricultural land is expected to come under management contracts to improve water management.
- Service innovations and a new kind of enterprise promotion in sparsely populated areas are needed, as well as more local, neighborhood-oriented activity and participation. The net population benefiting from the improved services is targeted to be 1.8 million.
- Measures are foreseen to support the diversification of agriculture-related businesses. The aim is to influence producers' capacity to
 respond to consumer demand for organic and local food, to improve the availability of their products and to increase the degree of
 processing
- Towards enhancing sustainability and raising awareness of environmental issues as well as energy and resource efficiency, the RDP is seeking to increase the share of renewable energy and more efficient use of manure.
- Support will aim to develop and raise agricultural productivity and competitiveness by improving the structure of agricultural production and seeking to improve the age structure of farmers.

Examples of key challenges

- The main challenges for agricultural activities in Finland relate to the low profitability of the agricultural sector due to cold climate and poor soil, i.e. the natural constraints.
- The negative impact of agricultural activities on the environment include eutrophication of the water bodies, deterioration of natural habitats and reduction of species.
- About 42 % (nearly 118 000) of all enterprises operating in Finland are located in rural areas. In 2010 about 93 % of enterprises were
 defined as "micro sized", employing not more than 9 persons.
- Finnish agriculture is still based mainly on the family-farming type of agriculture. The number of farms is relatively high and the farm size relatively small.

Source: DG AGRI, Factsheet on 2014-2020 Rural Development Programme for Mainland Finland, December 2014. http://ec.europa.eu/agriculture/rural-development-2014-2020/country-files/fi/factsheet-mainland en.pdf

2. RDP focus areas: planned expenditure, measures and 2023 targets

This section illustrates each rural development priority (P) with a focus on: the indicative budget per Focus Area (FA) and its breakdown by selected measure; and the relation between the indicative planned total public expenditure and the expected 2023 targets set by the Managing Authority for each focus area.

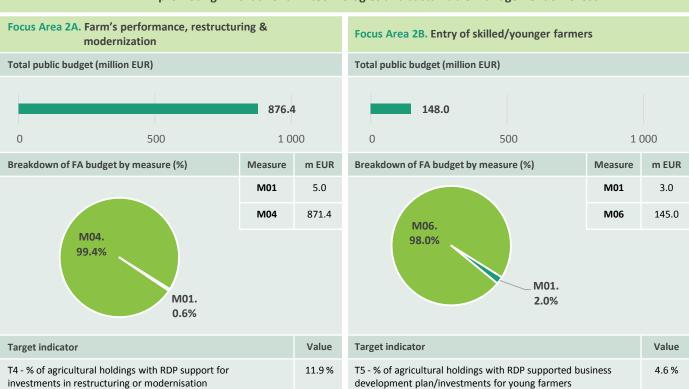
P1 - Knowledge transfer & innovation: Fostering knowledge transfer and innovation in agriculture, forestry, and rural areas

Priority 1 is considered a cross-cutting priority: the budget under Priorities 2 - 6 contributes to the achievement of Priority 1 targets.

Focus Area 1A. Innovation & cooperation					
Target indicator	Value				
T1 - % of expenditure under Articles 14, 15 and 35 of Regulation (EU) No 1305/2013 in relation to the total expenditure for the RDP	3.3 %				
Focus Area 1C. Lifelong learning & vocational training					
Target indicator	Value				
T3 - Total number of participants trained under Article 14 of Regulation (EU) No 1305/2013	20 000				

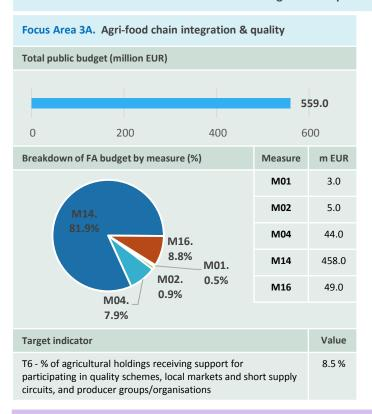
Target indicator T2 - Total number of cooperation operations supported under the cooperation measure (Article 35 of Regulation (EU) No 1305/2013) (groups, networks/clusters, pilot projects...), of which: Nr of EIP operational groups to be supported (establishment and operation)

P2 – Competitiveness: Enhancing farm viability and competitiveness of all types of agriculture in all regions and promoting innovative farm technologies and sustainable management of forest

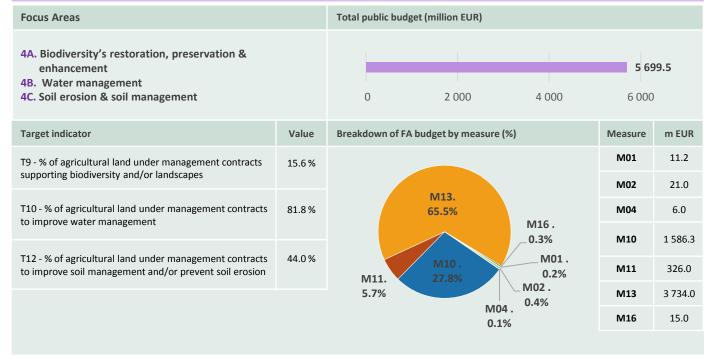




P3 – Food chain & risk management: Promoting food chain organisation, including processing and marketing of agricultural products, animal welfare and risk management in agriculture

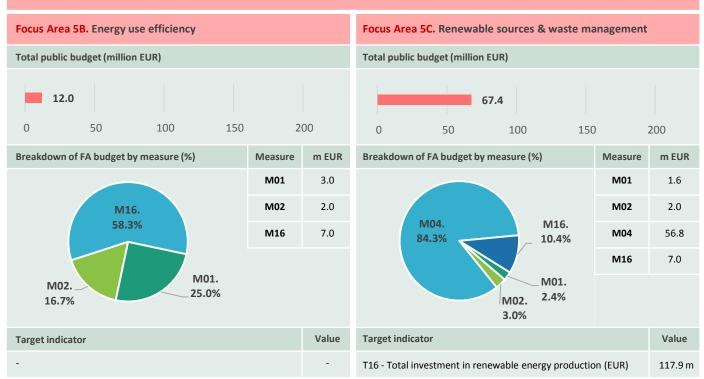


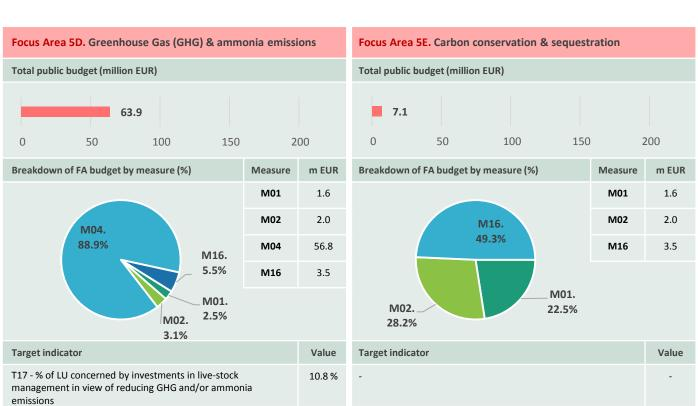
P4 – Ecosystems management: Restoring, preserving and enhancing ecosystems related to agriculture and forestry





P5 - Resource efficiency & climate: Promoting resource efficiency and supporting the shift towards a low carbon and climate resilient economy in agriculture, food and forestry sectors

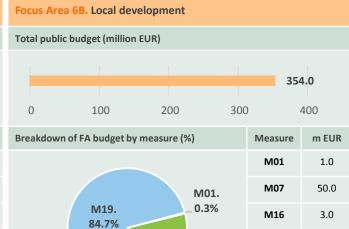






P6 - Social inclusion & local development: Promoting social inclusion poverty reduction and economic development in rural areas

Focus Area 6A. Diversification & job creation Total public budget (million EUR) 377.0 0 100 200 300 400 Breakdown of FA budget by measure (%) Measure m EUR M01 48.0 M06 257.0 M06. 68.2% M16 72.0 M16. 19.1% M01. 12.7% **Target indicator** Value T20 - Jobs created in supported projects 4 000



Target indicator	Value
T21 - % of rural population covered by local development strategies	47.1 %
T22 - % of rural population benefiting from improved services/infrastructures	47.1 %
T23 - Jobs created in supported projects (LEADER)	1 700

M07.

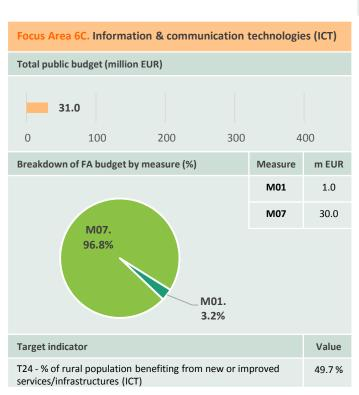
14.1%

M16.

0.8%

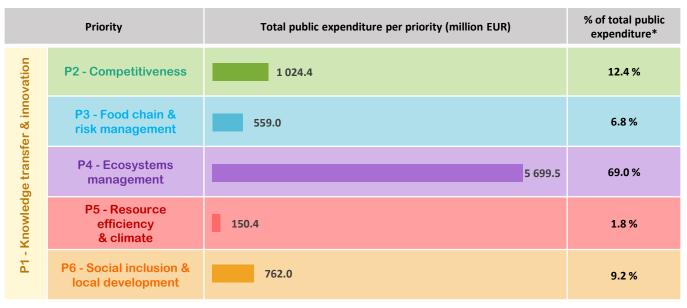
M19

300.0



3. Planned expenditure per priority

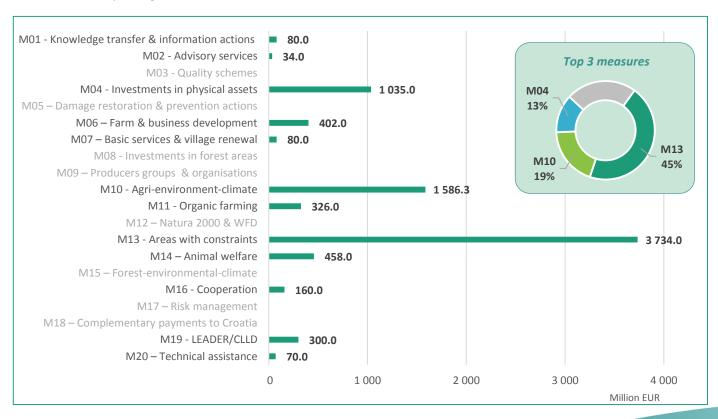
The following table shows how the planned total public expenditure (comprising the EAFRD support and the national contribution) is allocated between rural development priorities. Priority 1 is considered to be cross-cutting and no separate financial allocation is shown as the expenditure is distributed across other focus areas.



^{*} Figures do not add up to 100 % because the budget for technical assistance is not included. The budget for technical assistance is available in Section 4.

4. Planned expenditure per measure (million EUR)

The following chart shows the indicative planned total public expenditure per measure (comprising the EAFRD support and the national contribution). The measures illustrated in the chart are the complete list of measures selected within the RDP. Measures in color light gray were not selected by the region.



5. Choice of measures by priority and focus areas

The following chart shows which priorities and focus areas are selected in the RDP and the combination of measures used to address them. For each measure the budget breakdown per focus area is given. Priority 1 is considered to be cross-cutting and no separate financial allocation is shown as the expenditure is distributed across other focus areas. Expenditure under Priority 4 is programmed for the priority as a whole, not for individual focus areas.

Priority	P1 Knowledge transfer & innovation		P2 Competi- tiveness		P3 Food chain & risk manage- ment		P4 Ecosystems management		P5 Resource efficiency & climate				P6 Social inclusion & local development							
Focus Area	1A - Innovation & cooperation	1B - Links with research & innovation	1C - Lifelong learning & vocational training	2A - Farm's performance, restructuring & modernisation	2B – Entry of skilled/younger farmers	3A - Agri-food chain integration & quality	3B - Risk prevention & management	4A – Biodiversity's restoration, preservation & enhancement	4B - Water management	4C - Soil erosion & soil management	5A - Water use efficiency	5B - Energy use efficiency	5C - Renewable sources & waste management	5D - Greenhouse gas & ammonia emissions	SE - Carbon conservation & sequestration	6A - Diversification & job creation	68 - Local development	6C – ICT - Information & communication technologies	Total	Planned expenditure (million EUR)
M01 - Knowledge transfer & information actions				6%	4%	4%			14%			4%	2%	2%	2%	60%	1%	1%	100%	80.0
M02 - Advisory services						15%			62%			6%	6%	6%	6%				100%	34.0
M03 - Quality schemes																				
M04 - Investments in physical assets				84%		4%			1%				5%	5%					100%	1 035
M05 – Damage/restoration /prevention actions																				
M06 – Farm & business development					36%											64%			100%	402.0
M07 – Basic services & village renewal																	62%	37%	100%	80.0
M08 - Investments in forest areas																				
M09 – Producers groups & organisations																				
M10 - Agri-environment- climate									100%										100%	1 586
M11 - Organic farming									100%										100%	326.0
M12 – Natura 2000 & WFD																				
M13 - Areas with constraints									100%										100%	3 734
M14 – Animal welfare						100%													100%	458.0
M15 – Forest- environmental-climate																				
M16 - Cooperation				31%					9%			4%	4%	2%	2%	45%	2%		100%	160.0
M17 – Risk management																				
M18 – Complementary payments to Croatia																				
M19 - LEADER/CLLD																	100%		100%	300.0

6. Additional info

Date of RDP approval	12/12/2014
Finland National Rural Network	Maaseudun kehittamisohjelman verkkopalvelu http://www.rural.fi/en/index.html
Managing authority	Maa- ja metsätalousministeriö
Paying agency	Maaseutuvirasto
RDP country documents	http://ec.europa.eu/agriculture/rural-development-2014-2020/country-files/fi_en.htm
National Partnership Agreement summary (ENG)	http://ec.europa.eu/contracts_grants/pa/partnership-agreement-finland-summary_en.pdf
Partnership Agreement	http://www.rakennerahastot.fi/rakennerahastot-suomessa#.VVG73ZPF-0t
Rural Development Regulation 2014-2020	Regulation (EU) Nº 1305/2013 of the European Parliament and of the Council on support for rural development by the European Agricultural Fund for Rural Development (EAFRD) [PDF en]

Source of information: All data and the figures presented in this summary come from the European Commission approved version of the FI – Mainland Rural Development Programme. The examples of expected achievements and key challenges on page 1 were retrieved from: DG AGRI, Factsheet on 2014-2020 Rural Development Programme for Mainland Finland, December 2014.

Disclaimer: This document aims to provide an accessible summary of selected RDP content. The information provided should not be considered a comprehensive account of the original RDP content.

Summary version: Version 1 **Last updated:** September 2015

Corresponding RDP: FI - mainland 2014-2020 RDP, code 2014FI06RDRP001, version 1.2, approved 12/12/2014.



ENRD Contact Point
Rue de la Loi, 38 Boîte n.4 - 1040
Brussels, Belgium
Tel. +32 2 801 38 00
email: info@enrd.eu
website: http://enrd.ec.europa.eu/