2014-2020 Rural Development Programme: Key facts & figures

SPAIN - GALICIA

Version 1 - January 2016

1. General information

	Country	Spain		
Geographical Area	Region	Galicia		
Rural population (1) Rural area (1)	Inhabitants (6)	2.7 million		
	% of total population (6)	100.0 %		
	Density - Inhab/km2 (6)	92.3		
	Km2 (6)	29 574.0		
	% of total area (6)	100.0 %		
Agricultural area Total Utilised Agricultural Area (UAA)	На (3)	0.7 million		
	% of total territory (8)	21.9 %		
Forest and other wooded land	На (7)	1.8 million		
	% of total area (7)	61.6 %		
Total employment	People (4)	1.1 million		
Rural employment (1)	% of total workforce (4)	100.0 %		

Data source: Spain – Galicia 2014-2020 Rural Development Programme (RDP). Note: (1) OECD definition applies, including intermediate and predominantly rural regions: (2) 2008 data; (3) 2009 data; (4) 2010 data; (5) 2011 data; (6) 2012 data; (7) 2013 data; (8) 2009, calculation based on 2012 total region territory data.

EAFRD* support: EUR 889 800 000 0.9 % of Total EAFRD support for EU-28

National contribution: EUR 296 600 000 Planned total public expenditure: EUR 1 186 400 000

Primary sector contribution to Gross Value Added (GVA)	% of total (4)	4.7 %				
No of agricultural holdings	No (3)	81 170				
Average farm size	ha UAA/holding (3)	8.0				
High Nature Value farming	% of total UAA (5)	37.2 %				
	Index 2000 = 100 ₍₂₎	84.2				
Farmland Birds Index (FBI)	From 2000 to 2008 the FBI measuring the					

relative abundance of farmland bird species decreased by 15.8 %.



Examples of expected achievements

- The RDP will support training for more than 49 500 participants. There will also be support for 815 cooperation projects.
- Around 5 % of all farms (4 000 farms) will be supported to farm investments aim at modernising and restructuring, while 2.7 % of farms (2 200 farmers) will receive support for young farmers to launch their businesses.
- It is also aimed that 10.6 % of farms (8 632 farmers) will receive support for participating in quality schemes, local markets and short supply circuits, and producer groups /organisations.
- The RDP will support agri-environmental operations, as well as environment/climate-friendly forest investments covering 3 % of the agricultural land under contracts for biodiversity, and 10.9 % for water management and soil management.
- The programme will support investments related to small scale infrastructure including in renewable energy and energy saving with 2 307 operations supported. Almost 14 500 ha of farmland and forest land will be under contracts contributing to fostering carbon conservation and sequestration in agriculture and forestry.
- Local Development Strategies (LDS) will cover nearly 55.5 % of the rural population in Galicia and they will address small investments related to the diversification of non-agricultural activities in rural areas, and the reinforcement of basic services and small-scale collective infrastructure. About 592 new jobs and new business opportunities will be created.

Examples of key challenges

- The main challenges of the region are to promote competitiveness of the Galician agriculture through the modernisation of agriculture and forestry, the installation of young farmersin market-oriented farms with capacity for economic diversification and land management.
- The region also needs to further improve productivity in the food industry as well as forestry by promoting the production of high added value.
- There is also a need to preserve and enhance the natural heritage of Galicia, promoting the sustainable management of natural resources and combating climate change, to improve the quality of life of the rural population, create jobs and reduce the risk of

Source: DG AGRI, Factsheet on 2014-2020 Rural Development Programme for Galicia, November 2015 http://ec.europa.eu/agriculture/rural-development-2014-2020/country-files/es/factsheet-galicia en.pg

^{*} European Agricultural Fund for Rural Development (EAFRD)

2. RDP focus areas: planned expenditure, measures and 2023 targets

This section illustrates each rural development priority (P) with a focus on: the indicative budget per Focus Area (FA) and its breakdown by selected measure; and the relation between the indicative planned total public expenditure and the expected 2023 targets set by the Managing Authority for each focus area. The target indicators identified with the country code (ES_GAL) are specific to the Galicia Programme.

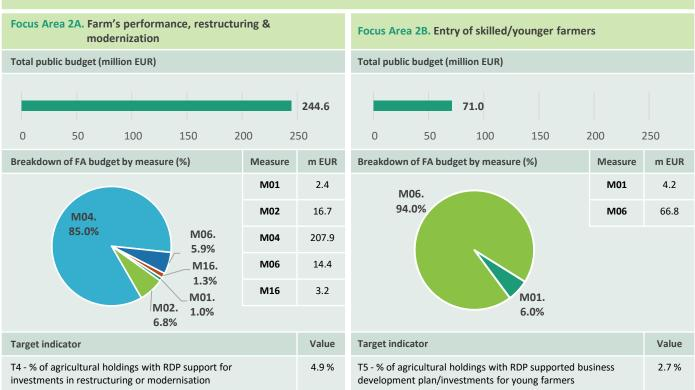
P1 - Knowledge transfer & innovation: Fostering knowledge transfer and innovation in agriculture, forestry, and rural areas

Priority 1 is considered a cross-cutting priority: the budget under Priorities 2 - 6 contributes to the achievement of Priority 1 specific targets.

Focus Area 1A. Innovation & cooperation	
Target indicator	Value
T1 - % of expenditure under Articles 14, 15 and 35 of Regulation (EU) No 1305/2013 in relation to the total expenditure for the RDP	5.0 %
Focus Area 1C. Lifelong learning & vocational training	
Target indicator	Value
T3 - Total number of participants trained under Article 14 of Regulation (EU) No 1305/2013	49 500

Target indicator T2 - Total number of cooperation operations supported under the cooperation measure (Article 35 of Regulation (EU) No 1305/2013) (groups, networks/clusters, pilot projects...), of which: Nr of EIP operational groups to be supported (establishment and operation)

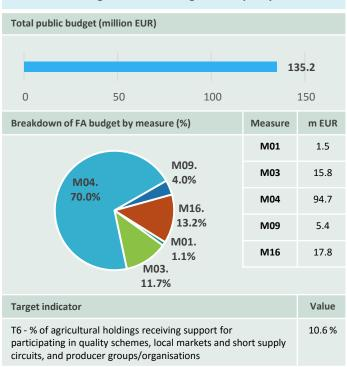
P2 – Competitiveness: Enhancing farm viability and competitiveness of all types of agriculture in all regions and promoting innovative farm technologies and sustainable management of forest





P3 – Food chain & risk management: Promoting food chain organisation, including processing and marketing of agricultural products, animal welfare and risk management in agriculture

Focus Area 3A. Agri-food chain integration & quality



P4 – Ecosystems management: Restoring, preserving and enhancing ecosystems related to agriculture and Forestry

Total nublic hudget (million FLIR)

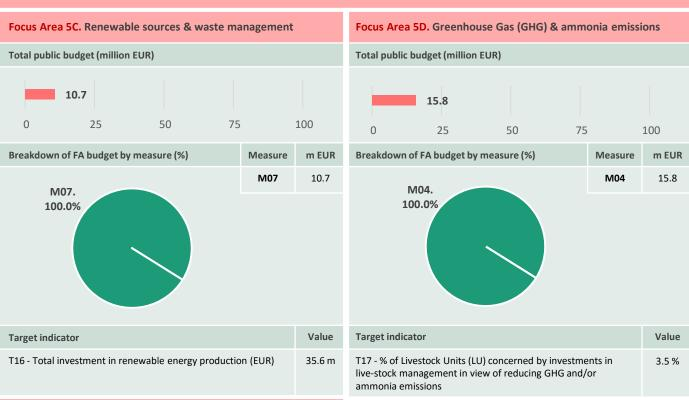
Focus Areas		Total public bud	iget (million E	UK)			
4A. Biodiversity's restoration, preservation & enhancement 4B. Water management 4C. Soil erosion & soil management	0	100	200	300	404. 400	1	
Target indicator	Value	Breakdown of F	A budget by m	neasure (%)		Measure	m EUR
ES_GAL01 - forest area supported to contribute to forest	2.6 %		M1	1		M01	2.6
ecosystems restoration, conservation and improvement			110. 3.1	%		M04	16.6
T9 - % of agricultural land under management contracts supporting biodiversity and/or landscapes	3.0 %	10	5.2%	3. %	M07	5.8	
T10 - % of agricultural land under management contracts	10.9 %					M08	176.3
to improve water management	10.5 /0				M15. _1.1%	M10	65.3
ES_GAL02 - forest area supported to contribute to forest	2.6 %				M16.	M11	12.7
ecosystems restoration, conservation and improvement		MO	0		1.1%	M13	116.0
T12 - % of agricultural land under management contracts	10.9 %	43.0	6%	MO	M01. 1. 0.6%	M15	4.4
to improve soil management and/or prevent soil erosion				M07. 4.19	••	M16	4.5
ES_GAL03 - forest area supported to contribute to forest ecosystems restoration, conservation and improvement	2.6 %						

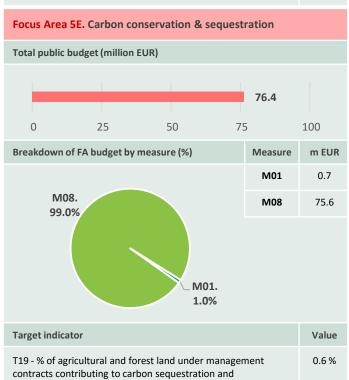
ES - Galicia

Focus Areas



P5 - Resource efficiency & climate: Promoting resource efficiency and supporting the shift towards a low carbon and climate resilient economy in agriculture, food and forestry sectors



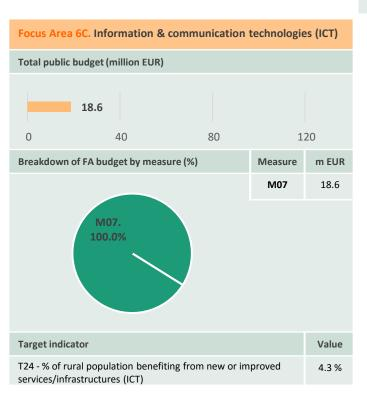


conservation



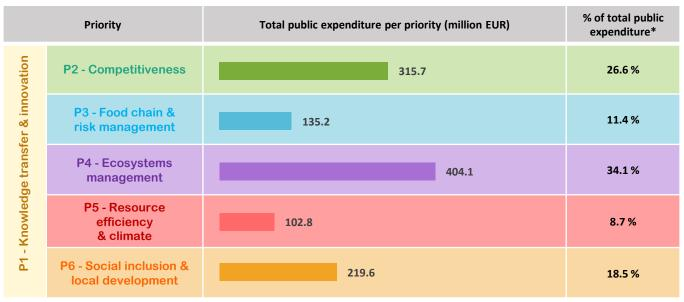
P6 - Social inclusion & local development: Promoting social inclusion poverty reduction and economic development in rural areas

Focus Area 6A. Diversification & job creation Focus Area 6B. Local development Total public budget (million EUR) Total public budget (million EUR) 83.7 117.2 0 40 80 120 0 40 80 120 Breakdown of FA budget by measure (%) Breakdown of FA budget by measure (%) Measure m EUR Measure m EUR M06 26.3 M07 31.3 M08 53.4 M16 1.9 M08. M19. 71.6% 63.8% M16 4.0 M19 84.0 M06. M16. 31.5% 4.8% M16. M07. 1.6% 26.7% **Target indicator** Value **Target indicator** Value T20 - Jobs created in supported projects 407.0 T21 - % of rural population covered by local development 55.5 % strategies T22 - % of rural population benefiting from improved 51.1 % services/infrastructures T23 - Jobs created in supported projects (Leader) 592.0



3. Planned expenditure per priority

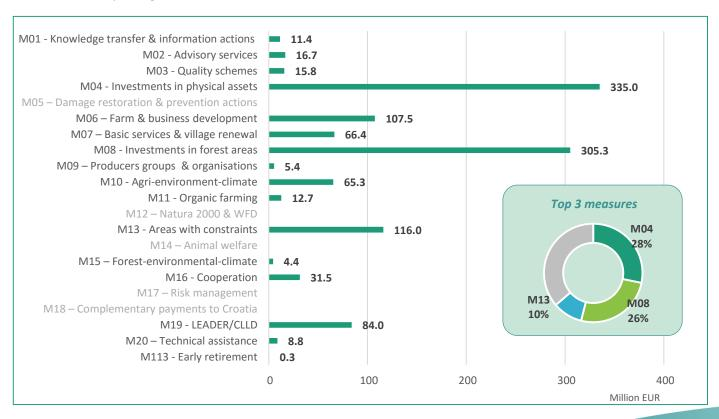
The following table shows how the planned total public expenditure (comprising the EAFRD support and the national contribution) is allocated between rural development priorities. Priority 1 is considered to be cross-cutting and no separate financial allocation is shown as the expenditure is distributed across other focus areas.



^{*} Figures do not add up to 100 % because the budget for technical assistance is not included. The budget for technical assistance is available in Section 4.

4. Planned expenditure per measure (million EUR)

The following chart shows the indicative planned total public expenditure per measure (comprising the EAFRD support and the national contribution). The measures illustrated in the chart are the complete list of measures selected within the RDP. Measures in color light gray were not selected by the region.



5. Choice of measures by priority and focus areas

The following chart shows which priorities and focus areas are selected in the RDP and the combination of measures used to address them. For each measure the budget breakdown per focus area is given. Priority 1 is considered to be cross-cutting and no separate financial allocation is shown as the expenditure is distributed across other focus areas. Expenditure under Priority 4 is programmed for the priority as a whole, not for individual focus areas.

Priority	tr	P1 nowled ansfer novatio	&		2 peti- ness	Food & r man	chain isk age-	P4 Ecosystems management Resou		P5 Resource efficiency & climate			P6 Social inclusion & local development							
Focus Area	1A - Innovation & cooperation	1B - Links with research & innovation	1C - Lifelong learning & vocational training	2A - Farm's performance, restructuring & modernisation	2B – Entry of skilled/younger farmers	3A - Agri-food chain integration & quality	3B - Risk prevention & management	4A – Biodiversity's restoration, preservation & enhancement	4B - Water management	4C - Soil erosion & soil management	5A - Water use efficiency	5B - Energy use efficiency	5C - Renewable sources & waste management	5D - Greenhouse Gas & ammonia emissions	SE - Carbon conservation & sequestration	6A - Diversification & job creation	6B - Local development	6C – ICT - Information & communication technologies	Total	Planned expenditure (million EUR)
M01 - Knowledge transfer & information actions				21%	37%	13%			22%						6%				100%	11.4
M02 - Advisory services				100%															100%	16.7
M03 - Quality schemes						100%													100%	15.8
M04 - Investments in physical assets				62%		28%			5%					5%					100%	335.0
M05 – Damage/restoration /prevention actions																				
M06 – Farm & business development				13%	62%											25%			100%	107.5
M07 – Basic services & village renewal									9%				16%				47%	28%	100%	66.4
M08 - Investments in forest areas									58%						25%	17%			100%	305.3
M09 – Producers groups & organisations						100%													100%	5.4
M10 - Agri-environment- climate									100%										100%	65.3
M11 - Organic farming									100%										100%	12.7
M12 – Natura 2000 & WFD																				
M13 - Areas with constraints									100%										100%	116.0
M14 – Animal welfare																				
M15 – Forest- environmental-climate									100%										100%	4.4
M16 - Cooperation				10%		57%			14%							13%	6%		100%	31.5
M17 – Risk management																				
M18 – Complementary payments to Croatia																				
M19 - LEADER/CLLD																	100%		100%	84.0

6. Additional info

Date of RDP approval	18/11/2015
Spanish National Rural Network	Red Rural Nacional http://www.magrama.gob.es/es/desarrollo-rural/temas/red-rural-nacional/
Managing authority	Secretaría General Técnica de la Consellería do Medio Rural e Mar
Paying agency	Fondo Galego de Garantía Agraria
Coordination body	Dirección General de Desarrollo Rural y Política Forestal del Ministerio de Agricultura, Alimentación y Medio Ambiente
RDP country documents	http://ec.europa.eu/agriculture/rural-development-2014-2020/country-files/es_en.htm
National Partnership Agreement summary	http://ec.europa.eu/contracts_grants/pa/partnership-agreement-spain-summary_en.pdf
Partnership Agreement	http://www.dgfc.sgpg.meh.es/sitios/dgfc/es-ES/ipr/fcp1420/p/pa/Paginas/inicio.aspx
Rural Development Regulation 2014-2020	Regulation (EU) Nº 1305/2013 of the European Parliament and of the Council on support for rural development by the European Agricultural Fund for Rural Development (EAFRD) [PDF en]

Source of information: All data and the figures presented in this summary come from the European Commission approved version of the Galicia 2014-2020 Rural Development Programme. The examples of expected achievements and key challenges on page 1 were retrieved from: DG AGRI, Factsheet on 2014-2020 Rural Development Programme for Galicia, November 2015.

Disclaimer: This document aims to provide an accessible summary of selected RDP content. The information provided should not be considered a comprehensive account of the original RDP content.

Summary version: Version 1
Last updated: January 2016

Corresponding RDP: Galicia 2014-2020 RDP, code 2014ES06RDRP011, version 1.3, approved 18/11/2015.



ENRD Contact Point
Rue de la Loi, 38 Boîte n.4 - 1040
Brussels, Belgium
Tel. +32 2 801 38 00
email: info@enrd.eu
website: http://enrd.ec.europa.eu/