

1. General information

Communication and	Country	Spain		
Geographical Area	Region	Castilla y León		
Rural population (1)	Inhabitants (6)	2.5 million		
	% of total population (6)	100.0 %		
	Density - Inhab/km2 (6)	26.7		
Rural area (1)	Km2 (6)	94 226		
	% of total area (6)	100.0 %		
Agricultural area	На (4)	5.4 million		
Total Utilised Agricultural Area (UAA)	% of total territory (7)	56.9%		
Forest and other	На (2)	3.7 million		
wooded land	% of total area (2)	39.2 %		
Total employment	People (5)	1 million		
Rural employment (1)	% of total workforce (5)	100.0 %		

Data source: Spain – Castilla y León 2014-2020 Rural Development Programme (RDP). Note: (1) OECD definition applies, including intermediate and predominantly rural regions; (2) 2005 data; (3) 2008 data; (4) 2009 data; (5) 2011 data; (6) 2013 data; (7) 2009, based on 2013 total region area data.



* European Agricultural Fund for Rural Development (EAFRD)

Examples of expected achievements

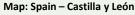
- The RDP will support training activities for 12 278 participants and the 'cooperation' measure will finance 78 innovative projects.
- Farm investments supported by the RDP will aim at modernising and restructuring around 5 % of all farms in the region, while 3.7 % of farms will receive support for young farmers (3 600) to launch their businesses. Advisory services will be promoted and 12 500 participants in all sectors are expected to be using them.
- Nearly 8 % of the farms (7 640 farms) will receive support to invest in processing and marketing of agricultural products.
- The RDP will dedicate funds for agri-environment-climate operations and for organic farming. A large part will be channeled towards
 investments aiming at improving the viability of the forests on nearly 36 060 hectares. Nearly 23 % of agricultural land will be under
 contracts for biodiversity, water management and soil management. For organic farming, support will be given to convert 20 000
 hectares to organic farming and to maintain it on 15 000 hectares.
- The RDP will address investments related to water efficiency so that almost 10 % of the region's irrigated area will switch to more efficient irrigation systems.
- The focus of Local Development Strategies will cover more than 40 % of the rural population in Castilla y León, aiming at improving their living conditions and creating 1 000 new jobs as well as new business opportunities.

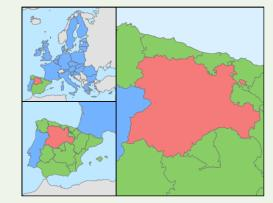
Examples of key challenges

- The main challenges facing the region are the low intake of young farmers into the primary sector and the need to retain young people in rural areas by offering innovative and dynamic jobs opportunities, as well as by offering the indispensable training/advisory framework needed.
- Women are considered a key asset to help retain population and both the agriculture and food industries seem relevant triggers to promote their economic and social development.
- Other challenges exist in the risk of abandonment of farmland.
- The region faces problems of vulnerability to climate change (risk of flood, drought, and fire) and water scarcity.

Source: DG AGRI, *Factsheet on 2014-2020 Rural Development Programme for Castilla y León*, August 2015 http://ec.europa.eu/agriculture/rural-development-2014-2020/country-files/es_en.htm

Primary sector contribution to Gross Value Added (GVA)	% of total (5)	6.3 %			
No of agricultural holdings	No (4)	98 250			
Average farm size	ha UAA/holding (4)	54.6			
High Nature Value farming	% of total UAA (6)	31.6 %			
	Index 2000 = 100	84.2			
Farmland Birds Index (FBI)	From 2000 to 2008 the FBI measuring the relative abundance of farmland bird species decreased by 15.8 %.				





2. RDP focus areas: planned expenditure, measures and 2023 targets

This section illustrates each rural development priority (P) with a focus on: the indicative budget per Focus Area (FA) and its breakdown by selected measure; and the relation between the indicative planned total public expenditure and the expected 2023 targets set by the Managing Authority for each focus area.

P1 - Knowledge transfer & innovation: Fostering knowledge transfer and innovation in agriculture, forestry, and rural areas

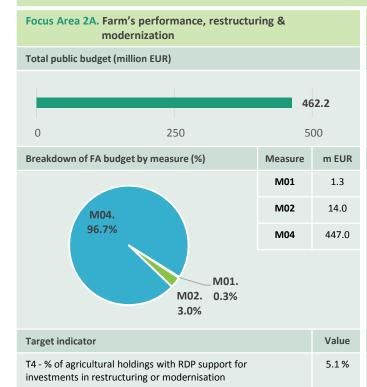
Priority 1 is considered a cross-cutting priority: the budget under Priorities 2 - 6 contributes to the achievement of Priority 1 targets.

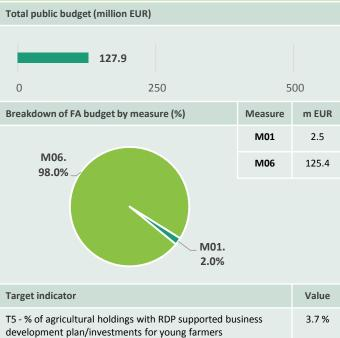
Focus Area 1A. Innovation & cooperation	Focus Area 1B. Links with research & innovation					
Target indicator	Value	Target indicator	Value			
T1 - % of expenditure under Articles 14, 15 and 35 of Regulation (EU) No 1305/2013 in relation to the total expenditure for the RDP	1.7 %	T2 - Total number of cooperation operations supported under the cooperation measure (Article 35 of Regulation (EU) No 1305/2013) (groups, networks/clusters, pilot projects), of which: Nr of EIP operational groups to be supported (establishment and operation)	78 8			
Focus Area 10 Lifelong learning & vecational training						

Focus Area 1C. Lifelong learning & vocational training

Target indicator	Value
T3 - Total number of participants trained under Article 14 of Regulation (EU) No 1305/2013	12 278

P2 – Competitiveness: Enhancing farm viability and competitiveness of all types of agriculture in all regions and promoting innovative farm technologies and sustainable management of forest

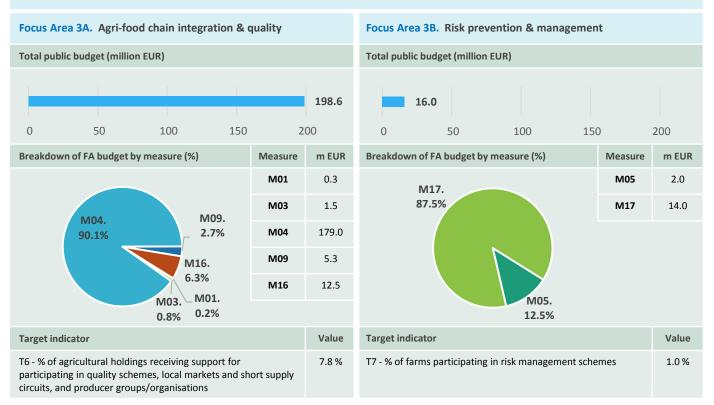




Focus Area 2B. Entry of skilled/younger farmers



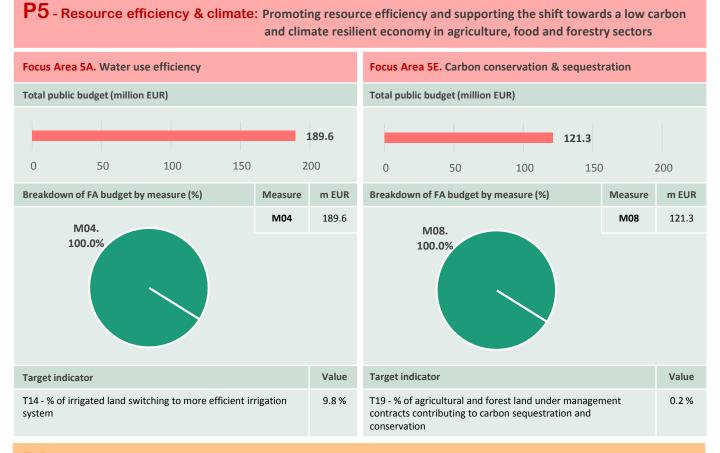
P3 – Food chain & risk management: Promoting food chain organisation, including processing and marketing of agricultural products, animal welfare and risk management in agriculture



P4 – Ecosystems management: Restoring, preserving and enhancing ecosystems related to agriculture and forestry

101650	y	-							
Focus Areas	Total public budget (million EUR)								
 4A. Biodiversity's restoration, preservation & enhancement 4B. Water management 4C. Soil erosion & soil management 		0	100	200	300	400 50	498.3		
Target indicator	Value	Breakdown of F	A budget by	measure (%)		Measure	m EUR		
T8 - % of forest/other wooded area under management	1.0 %		M11.			M01	0.9		
contracts supporting biodiversity			5.9%			M07	5.9		
T9 - % of agricultural land under management contracts supporting biodiversity and/or landscapes	22.6%	M10.				M08	68.5		
		43.9%		M13. 35.1%		M10	218.5		
T10 - % of agricultural land under management contracts to improve water management	22.6 %			001270		M11	29.5		
T12 - % of agricultural land under management contracts	22.6%				M01.	M13	175.0		
to improve soil management and/or prevent soil erosion					0.2%				
T13 - % of forestry land under management contracts to improve soil management and/or prevent soil erosion	1.0%			M08. 13.7%	_ M07. 1.2%				



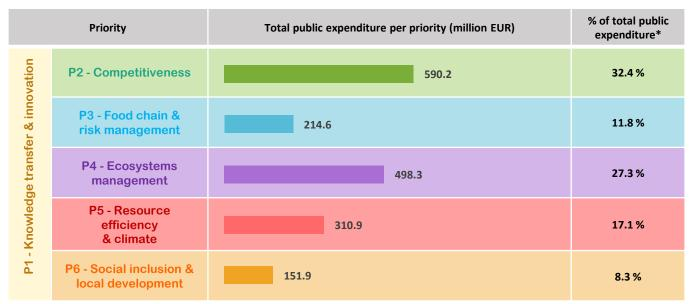


P6 - Social inclusion & local development: Promoting social inclusion poverty reduction and economic development in rural areas

Focus Area 6A.	Diversification &	& job creation		Focus Area 6B. Local development							
Total public budg	et (million EUR)		Total public budget (million EUR)								
6.9									145.0		
0	50	100	1	50	0	50	100		150		
Breakdown of FA	budget by measu	re (%)	Measure	m EUR	Breakdown	of FA budget by measu	ure (%)	Measure	m EUR		
M08.			M08	6.9				M07	15		
100.0%						M19. 89.7%	M07. 10.3%	M19	130.0		
Target indicator				Value	Target indic	ator			Value		
T20 - Jobs created	d in supported proj	ects		100	T21 - % of ru strategies	ural population covered	d by local developm	nent	40.4 %		
					T22 - % of ru services/infr	ural population benefiti rastructures	ing from improved		1.0 %		
ES – Castilla y I	León				T23 - Jobs cr	reated in supported pro	ojects (LEADER)		1 000		

3. Planned expenditure per priority

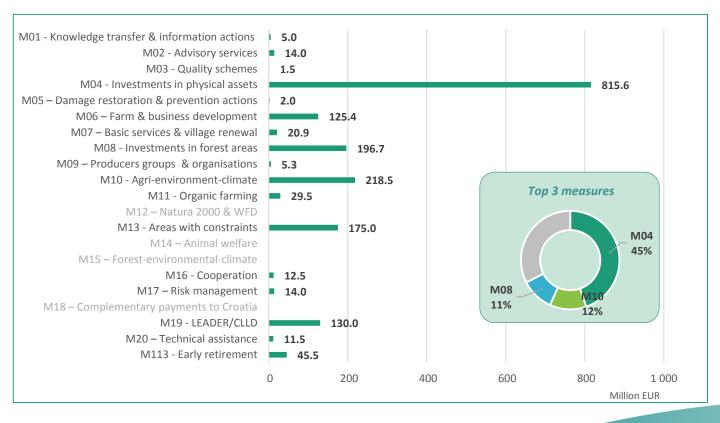
The following table shows how the planned total public expenditure (comprising the EAFRD support and the national contribution) is allocated between rural development priorities. Priority 1 is considered to be cross-cutting and no separate financial allocation is shown as the expenditure is distributed across other focus areas.



* Figures do not add up to 100 % because the budget for technical assistance is not included. The budget for technical assistance is available in Section 4.

4. Planned expenditure per measure (million EUR)

The following chart shows the indicative planned total public expenditure per measure (comprising the EAFRD support and the national contribution). The measures illustrated in the chart are the complete list of measures selected within the RDP. Measures in color light gray were not selected by the region.



5. Choice of measures by priority and focus areas

The following chart shows which priorities and focus areas are selected in the RDP and the combination of measures used to address them. For each measure the budget breakdown per focus area is given. Priority 1 is considered to be cross-cutting and no separate financial allocation is shown as the expenditure is distributed across other focus areas. Expenditure under Priority 4 is programmed for the priority as a whole, not for individual focus areas.

Priority	P1 Knowledge transfer & innovation		edge er & Com		Competi- tiveness ma		Competi-		3 chain isk age- ent	P4 P5 Ecosystems management Climate		inclu	P6 Social sion & relopm	local						
Focus Area	1A - Innovation & cooperation	1B - Links with research & innovation	1C - Lifelong learning & vocational training	2A - Farm's performance, restructuring & modernisation	2B – Entry of skilled/younger farmers	3A - Agri-food chain integration & quality	3B - Risk prevention & management	4A – Biodiversity's restoration, preservation & enhancement	4B - Water management	4C - Soil erosion & soil management	5A - Water use efficiency	5B - Energy use efficiency	5C - Renewable sources & waste management	5D - Greenhouse Gas & ammonia emissions	5E - Carbon conservation & sequestration	6A - Diversification & job creation	6B - Local development	6C – ICT - Information & communication technologies	Total	Planned expenditure (million EUR)
M01 - Knowledge transfer & information actions				25%	51%	6%			19%										100%	5.0
M02 - Advisory services				100%															100%	14.0
M03 - Quality schemes						100%													100%	1.5
M04 - Investments in physical assets				55%		22%					23%								100%	815.6
M05 – Damage/restoration /prevention actions							100%												100%	2.0
M06 – Farm & business development					100%														100%	125.4
M07 – Basic services & village renewal									28%								72%		100%	20.8
M08 - Investments in forest areas									35%						62%	4%			100%	196.7
M09 – Producers groups & organisations						100%													100%	5.3
M10 - Agri-environment- climate									100%										100%	218.5
M11 - Organic farming									100%										100%	29.5
M12 – Natura 2000 & WFD																				
M13 - Areas with constraints									100%										100%	175.0
M14 – Animal welfare																				
M15 – Forest- environmental-climate																				
M16 - Cooperation									100%										100%	12.5
M17 – Risk management							100%												100%	14.0
M18 – Complementary payments to Croatia																				
M19 - LEADER/CLLD																	100%		100%	130.0

6. Additional info

Date of RDP approval	25/08/2015
Spanish National Rural Network	Red Rural Nacional http://www.magrama.gob.es/es/desarrollo-rural/temas/red-rural-nacional/
Managing authority	Secretaría General de la Consejería de Agricultura y Ganadería
Paying agency	Consejería de Agricultura y Ganadería
Coordination body	Dirección General de Desarrollo Rural y Política Forestal. Ministerio de Agricultura, Alimentación y Medio Ambiente
RDP country documents	http://ec.europa.eu/agriculture/rural-development-2014-2020/country-files/es_en.htm
National Partnership Agreement summary	http://ec.europa.eu/contracts_grants/pa/partnership-agreement-spain-summary_en.pdf
Partnership Agreement	http://www.dgfc.sgpg.meh.es/sitios/dgfc/es-ES/ipr/fcp1420/p/pa/Paginas/inicio.aspx
Rural Development Regulation 2014-2020	Regulation (EU) Nº 1305/2013 of the European Parliament and of the Council on support for rural development by the European Agricultural Fund for Rural Development (EAFRD) [PDF en]

Source of information: All data and the figures presented in this summary come from the European Commission approved version of the Castilla y León 2014-2020 Rural Development Programme. The examples of expected achievements and key challenges on page 1 were retrieved from: DG AGRI, Factsheet on 2014-2020 Rural Development Programme for Castilla y León, August 2015.

Disclaimer: This document aims to provide an accessible summary of selected RDP content. The information provided should not be considered a comprehensive account of the original RDP content.

Summary version: Version 1

Last updated: October 2015

Corresponding RDP: ES –Castilla y León 2014-2020 RDP, code 2014ES06RDRP008, version 1.2, approved 25/08/2015.



ENRD Contact Point Rue de la Loi, 38 Boîte n.4 - 1040 Brussels, Belgium Tel. +32 2 801 38 00 email: info@enrd.eu website: http://enrd.ec.europa.eu/